



SHUTTERS, BLOCKS, & VENTS

WWW.NORANDEX.COM



LARGE MOUNTING BLOCK

- Applications include coach lights, HE furnace penetrations, and more
- Can be installed vertically or horizontally
- Accepts the universal electrical box



STANDARD MOUNTING BLOCK


• Applications include receptacles, UL receptacles, exterior lights, security cameras, and more

• Applications include hose penetrations, existing

- Can be installed vertically or horizontally
- Accepts the universal electrical box

receptacles, AC lines, and more

hand space for hose spigot access



EVERYTHING YOU NEED. NOTHING YOU DON'T.

Our mission is to maximize the joy associated with selling, installing, and living in a home featuring our products by providing simple, yet elegant design solutions.

• FIVE POPULAR **PROFILES:**

- Large Mounting Block
- Standard Mounting Block
- Split Block
- 4" Hooded Vent
- Universal Electrical Box



4″ HOODED VENT

SPLIT BLOCK

• Applications include exhaust fans, dryer fans, and more

• Largest design in the industry that allows for adequate

- Flapper is designed to prevent "flutter"
- Tube included
- Backplate is square, simplifying cutting siding around the backplate



UNIVERSAL ELECTRICAL BOX

- Easily fits inside the standard and large mounting blocks
- Installs over the wall substrate and housewrap
- 5 knock outs provided to bring the wires inside the box
- Available in black only



A beautiful collection of darker, richer colors with tremendous curb appeal, providing a real value for homeowners seeking a unique darker finish that stands out and stands apart from others in the neighborhood.

	38	\mathbb{N}
	A43	
	P20	
	P21	
	V25	
	V29	
	P23	
	P24	
	P25	C
	R54	
	R53	
	R61	
	R65	C


R60

38 MATCHING NORANDEX COLORS

WHITE	R63 MOCHA PREMIUM	D37 SMOKE PREMIUM
LINEN	T41 RUSSET designer collection	C14 SILVER
BEIGE	T43 MAVERICK BROWN designer collection	D31 GRANITE PREMIUM
CREAM	T47 RUSTIC CEDAR designer collection	D38 VINTAGE GREY designer collection
YELLOW	X80 FIREBRICK designer collection	D42 SEAPORT designer collection
ALMOND	R62 KHAKI premium	M70 JAMESTOWN BLUE designer collection
TAN	F13 CACTUS	K14 STEEL BLUE designer collection
CHAMPAGNE	F14 FERN PREMIUM	K12 WEDGEWOOD
WHEAT	F11 IVY premium	K17 GENEVA BLUE PREMIUM
SANDSTONE	F16 OLIVE PREMIUM	L52 DEEP WATER designer collection
SIERRA	H34 ACADIA GREEN designer collection	E62 GRAPHITE designer collection
	H35 MYRTLE designer collection	E69 CARBON designer collection
	D32 DOVE GRAY PREMIUM	

Colors are mechanically reproduced. For color accuracy, please see actual product sample


PRODUCT SPECIFICATIONS



EASILY ADD AN ELECTRICAL BOX TO MOUNTING BLOCKS

Our Universal Electrical Box fits inside the Standard and Large Mounting Blocks. The electrical box installs over the wall substrate & house wrap, eliminating the need for a box penetration. Five knock-outs are provided to bring wires inside the box. This is a simpler installation and reduces the chance of moisture penetration.





SNAP-RING & SPACER TABS + SNAP-RING GROOVES + BIGGER TOOTH = FLAWLESS INSTALLATION



PATENT PENDING BETTER DESIGN | FASTER INSTALLATION

WIDE SNAP-RING

• Our snap-ring is the widest in the industry, 120% larger than leading competitors. This has a modern look and covers 1.25" (1/4''-3/8'') more than the other products on the market). Because the snap ring is wider, cut tolerances are less crucial.

SPACER TABS

• The snap ring cannot be attached if the siding is too close to the block. Spacer tabs are included in our design to assist the installer in quickly identifying the appropriate distance between the cut siding and the block.

SNAP-RING GROOVES

• Grooves in the snap ring allow the snap fit arm to be more flexible.

BIGGER TOOTH

• More flexibility allows for a bigger tooth.

Profile & Color Shown: Large Block, White





Competitor's design is smaller and flat top making it harder to remove.



SHUTTER PROFILES





PAINTABLE SHUTTERS

- Black Cosmos (050) and Dover White (930) are paintable.
- Please refer to paint instructions.
- Available in all profiles.







3 board (11") widths



Shutter colors shown are Navy Night Sky (104) and Cornerstone Gray (410)

9 BEAUTIFUL COLORS



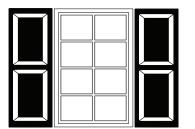


FETIME



SELECTING SHUTTER LENGTHS:

- Board & Batten has 2 battens on heights 31"-54.5" and 3 battens on 55" and larger
- Custom lengths available between 28-81" in 0.50" increments
- We recommend selecting a shutter size closest to your window size
- When an exact option isn't available, it is recommended to select the largest, closest size




Size:

- Length of window opening **Position:**
- Outside window opening

SELECTING SHUTTER WIDTHS:


- Choose between the standard 14.5" and 12" for Raised Panel and Open Louver profiles.
- 14.5" and 11" are available in the Board & Batten profile.
- We recommend using the 14.5" width for windows 24" wide and larger.



SIZING YOUR SHUTTERS IS EASY

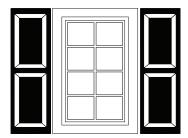
• 13 Standard lengths: 31", 35", 39", 43", 47", 51", 55", 59", 63", 67", 71", 75", 81"

EXAMPLE SHUTTER SIZES AND POSITIONING



Size:

- Length of window opening **Position:**
- Over window trim




Size:

• Length of window trim

Position:

• Outside window trim

COMPLEMENT YOUR NEW ACCESSORIES WITH OTHER QUALITY EXTERIOR PRODUCTS





Your home deserves the best. That's why, in addition to siding and accessories, we offer other top quality products to beautify and protect your home. Whether it's entry doors, energy-efficient windows, soffit, trim, or metals, you can rest comfortably knowing you've finished your home with performance products that are among the best the industry has to offer.



VINYL SIDING, SOFFIT & ACCESSORIES

1-800-528-0942 www.norandex.com NorandexSupport@pontiactrail.com