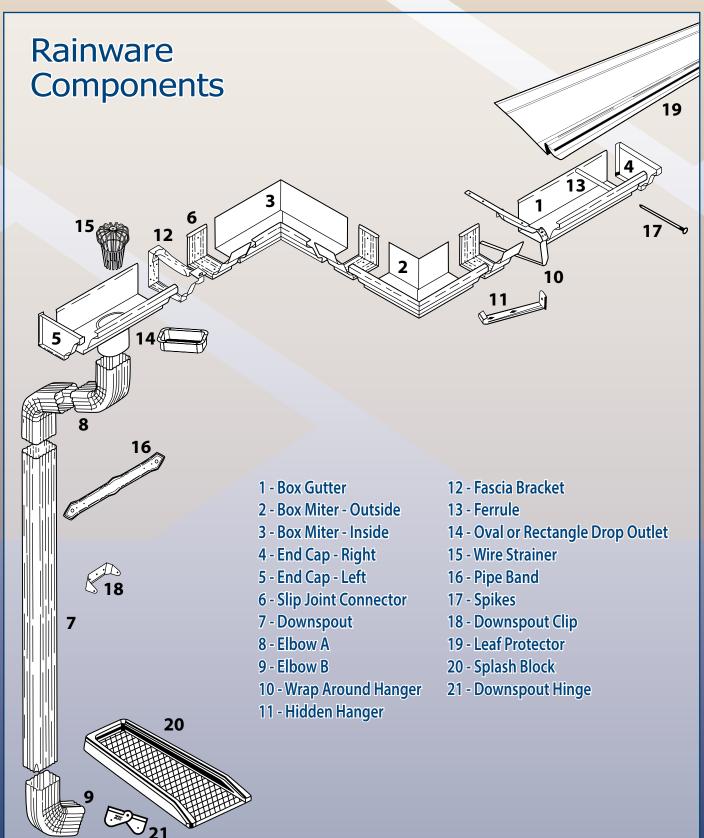


See NEW Premium Stainless Steel Micro Mesh Gutter Screen Pg 24

RAINWARE, TRIM COIL & SIDING ACCESSORIES Lodi Plant

www.acm-metals.com









		- 6			_	
Ia	• 1	OT.	Col		en	1 K ~
	- 4	OI.		11.		

Gutter Coil Conversion Chart	2
Gutter Coil	3
Spin Down Gutter Coil	
Gutters	
End Cap Reference Chart	
<u> </u>	
Downspouts	
Elbows	
A & B Elbows	
Variable Degree Elbows	
Offsets	
Downspout Accessories	
Leader Heads	11
Outlets	
Wire Strainers	11
Y Adapters	11
Y Diverters	11
Funnels	12
Leader Straps	
Pipe Bands/Clips/Cleats	12
Downspout Hinges	12
Splash Blocks	12
Miters	13
Extreme™ Miters	
Box Miters	13
Bay Miters	13
Strip Miters	13
Joints	14
Expansion Joints	14
Slip Joints	14
End Caps	15
Hangers	16-17
Hidden	
Hangers with Screws	16
T-Wedge Hangers	
Gutter Wedges	

Wrap Around	17
T-Bar	17
Hanger Straps	17
Rainware Accessories	18
Ring Shanks	
Ferrules	
Round/Half-Round Products 19	
Half-Round Gutters	
Round Downspouts	
Round Elbows	
Round Offsets	
Round Leader Heads	
Round Leaders Straps Round & Half Round Outlets	
Half-Round Miters	
Half-Round End Caps	
Half-Round Hidden Hangers	
Half-Round Brackets	
Copper Products	
Gutter Protection 24	
Drain Guard	
Gutter Protection Screen Systems 2	4-25
Gutter Protection Perforated	25
& Cover Systems	
Gutter Protection & Accessories	
Trim Coil	
Norandex™	
Mastic	
Hardie	
Textured, Mar-Resistant Window Trim Coil	
Soffit and F-Channel & J-Channel	
Hidden Vent Soffit	
F-Channel	
J-Channel Norandex™ Aluminum Warranty	
Norandex™ Steel Warranty	
NUIGHUEX''' SIEEL WALLAHIV	51

PROUDLY FINISHED WITH

SHERWIN-WILLIAMS.
Coil Coatings

To place orders for metal products, please call:

Lodi Plant Customer Service: Ph 877-213-5962 • Fax 608-362-0599 www.acm-metals.com

NORANDEX Gutter Coil Conversion

LODI PLANT

Gutter Coil Conversion Factors

(Determining Feet to Weight)

Coil Width	Material Thickness	Conversion Multiplier Formula
11-3/4"	.027" Alum.	lin. ft
11-7/8"	.027" Alum.	lin. ft
14"	.027" Alum.	lin. ft
15"	.027" Alum.	lin. ft
11-3/4"	.032" Alum.	lin. ft
11-7/8"	.032" Alum.	lin. ft
13"	.032" Alum.	lin. ft
15"	.032" Alum.	lin. ft
18"	.032" Alum.	lin. ft
11-7/8"	26 ga. Steel	lin. ft
12"	26 ga. Steel	lin. ft
13"	26 ga. Steel	lin. ft
14"	26 ga. Steel	lin. ft
15"	26 ga. Steel	lin. ft
19"	26 ga. Steel	lin. ft
11-7/8"	16 oz. Copper	lin. ft
15"	16 oz. Copper	lin. ft

To process an order for a spin down quantity, determine the number of pounds based on the requested footage by the contractor. Enter the number of pounds on the ticket noting the required footage. After spinning down the required coil footage, re-weigh the coil to verify the actual pounds of coil taken out of inventory. Note the actual weight in shipped column of the ticket. Update the tickets to adjust the invoice accordingly. This process ensures proper invoicing and accurate inventory levels.

These coils are cut from master coils which are slightly thicker in the middle to avoid oil canning during the painting process. The gauge can vary slightly depending on where the coil was cut from the master coil. Inventory will vary if the product is sold by footage and not weight. Remember, product is purchased by the pound. Re-weighing is necessary for accuracy.

A NOTE ABOUT COLOR SELECTION

NORANDEX™ provides color chip cards which show a close representation of the color. The purpose of color chip cards is to narrow down the homeowner choice of colors. Depending upon the substrate, the final selection should always be based on either an aluminum or steel color tile fan deck, viewed in full sunlight.

Metallic colors, such as Copper Penny (CP), Bronze (BZ), Rustic Copper (M2), and Weathered Bronze (WB), have mica (refractive) or aluminum (reflective) flakes added to the paint finish. The color of different products may be the same (as measured on a colorimeter), but the visual appearance may look slightly different when viewed from different angles and varying amount of sunlight. This is a normal occurring phenomenon and is due the chance positioning of the mica and aluminum flakes when added to the paint finish.



LODI PLANT

Gutter Coil	Part #	Description	Colors	Nom. Gauge/ Thickness	Pieces/ Pound
	*AGC21178	Alum. 11-7/8" Coil	AD, CD, CP, FR, LN, MS, SS, SI, WH	0.027	350 Lbs.
	*AGC21178M2	Alum. 11-7/8" Coil	M2 (Premium Color)	0.027	350 Lbs.
	AGC278	Alum. 11-7/8" Coil	30/30, 50/80, 80/RB, AL/WI, BB/BZ, BU/NW, CC/CA, DS/VG, EG/WH, HC/LI, HG/CG, MR/SP, PC/ST, PH/WH, RB/HV, RB/MB, RS/DM, RW/BK, S7/WH, TA/CU, TB/BB, WB/HV, WB/MB, WH/HV, WT/CA	0.027	350 Lbs.
	AGC214WH	Alum. 14" Coil	WH	0.027	375 Lbs.
	AGC214	Alum. 14" Coil	50/80, AL/WI, BB/BZ, BU/NW, DS/VG, EG/WH, HC/LI, HG/CG, PC/ST, RB/HV, RB/MB, RW/BK, WB/MB	0.027	375 Lbs.
	*AGC215	Alum. 15" Coil	AD, CD, CP, FR, LN, MS, SS, SI, WH	0.027	375 Lbs.
	* AGC215M2	Alum. 15" Coil	M2 (Premium Color)	0.027	375 Lbs.
	AGC215	Alum. 15" Coil	50/80, 80/RB, AL/WI, BB/BZ, BU/NW, CC/CA, DS/VG, EG/WH, HC/LI, HG/CG, MR/SP, PC/ST, PH/WH, RB/HV, RB/MB, RS/DM, RW/BK, S7/WH, TA/CU, TB/BB, WB/HV, WB/MB, WH/HV, WT/CA	0.027	375 Lbs.
	AGC31178	Alum. 11-7/8" Coil	BK, BZ, HV, MS, WH	0.032	350 Lbs.
	AGC315	Alum. 15" Coil	BK, BZ, CA, CG, LI, MB, TB, WH	0.032	375 Lbs.
	GGC612	Galv. 12" Coil	BB/WH, CC/WH, CG/HG, DS/WH, EG/WH, HV/WH, PC/WH, RB/WH, RW/BK, VG/WH, WI/WH	26 ga	1,000 Lbs.
	GGC613	Galv. 13" Coil	BB/WH, CC/WH, CG/HG, DS/WH, HV/WH, PC/WH, RB/WH, RW/BK, VG/WH	26 ga	1,000 Lbs.
	GGC614RBWH	Galv. 14" Coil	RB/WH	26 ga	400 Lbs.
	GGC154PR	Galv. 15" Coil	Prime	26 ga	400 Lbs.
	GGC154HVWH	Galv. 15" Coil	HV/WH	26 ga	400 Lbs.
	GGC615WH	Galv. 15" Coil	WH	26 ga	1,000 Lbs.
	GGC615	Galv. 15" Coil	BB/WH, CC/WH, CG/HG, DS/WH, EG/WH, HV/WH, PC/WH, RB/WH, RW/BK, TA/CU, VG/WH, WI/WH	26 ga	1,000 Lbs.
	GGC619WH	Galv. 19" Coil	WH	26 ga	1,000 Lbs.
	GGC619	Galv. 19" Coil	BB/WH, CC/WH, CG/HG, DS/WH, EG/WH, HV/WH, PC/WH, RB/WH, RW/BK, TA/CU, VG/WH, WI/WH	26 ga	1,000 Lbs.
	GGC6E5	Galv. 15" Coil "E" Grade	BB/WH, CC/WH, CG/HG, DS/WH, EG/WH, HV/WH, PC/WH, RB/WH, RW/BK, TA/CU, VG/WH, WH/WH, WI/WH	26 ga	1,000 Lbs.
	GGC6E9	Galv. 19" Coil "E" Grade	BB/WH, CC/WH, CG/HG, DS/WH, EG/WH, HV/WH, PC/WH, RB/WH, RW/BK, TA/CU, VG/WH, WH/WH, WI/WH	26 ga	1,000 Lbs.
	PGC261178	Bond. 11-7/8" Coil	Bond.	26 ga	400 Lbs.
	PGC2615	Bond. 15" Coil	Bond.	26 ga	400 Lbs.

^{*}NOTE: One week extended lead-time for these gutter coil colors.

Note: .032 aluminum thickness also available with additional lead-time and potential freight charges. Consult your customer service rep for color and coil width availability.

Rainware & Accessories Colors:

COLOR	CODE	COLOR	CODE	COLOR	CODE	COLOR	CODE	COLOR	CODE
NX ALMOND	AD	COPPER PENNY	CP	HERITAGE CREAM	HC	REDWOOD	RW*	TAHOE BLUE	TA*
ALMOND	AL	COUNTRY BLUE	CU*	NX LINEN	LN	ROSEWOOD	RS	TERRA BRONZE	TB
BEAVER BROWN	BB*	DESERT MAUVE	DM	LINEN	LI	ROYAL BROWN	RB*	VICTORIAN GREY	VG*
BLACK	BK*	DESERT SAND	DS*	MARINE GREEN	MR	RUSTIC COPPER	M2**	WEATHERED BRON	ZE WB
BRONZE	BZ	NX DUNE	CD	MONTANA SUEDE	MS	NX SAND STONE	SS	WHEAT	WT
BUCKSKIN	BU	EVERGREEN	EG*	MUSKET BROWN	MB	SANDTONE	ST	WICKER	WI*
CAMEO	CA	FROST	FR	NORWEGIAN WOOD	NW	SEA BLUE	S7	30 WHITE	WH*
CHARCOAL GREY	CG*	HARBOR GREY	HG*	PEBBLESTONE CLAY	PC*	NX SIERRA	SI	50 WHITE	50
CLASSIC CREAM	CC*	HARVEST BROWN	HV*	PEACH	PH	SPANISH GREEN	SP	80 WHITE	80

^{*}Available in STEEL



NORANDEX[®] Gutter Coil

LODI PLANT

Nom. Gauge/



P	art #	Description	Colors	Thickness	Pound
* A	SC21178	Alum. 11-7/8" Coil	AD, CD, CP, FR, LN, SS, SI, WH	0.027	Order by the lb.
* <u>A</u>	SC21178M2	Alum. 11-7/8" Coil	M2 (Premium Color)	0.027	Order by the lb.
A	SC278	Alum. 11-7/8" Coil	30/30, 50/80, 80/RB, AL/WI, BB/BZ, BU/NW, CC/CA, DS/VG, EG/WH, HC/LI, HG/CG, MR/SP, PC/ST, PH/WH, RB/HV, RB/MB, RS/DM, RW/BK, S7/WH, TA/CU, TB/BB, WB/HV, WB/MB, WH/HV, WT/CA	0.027	Order by the lb.
Α	SC214WH	Alum. 14" Coil	WH	0.027	Order by the lb.
A	SC214	Alum. 14" Coil	50/80, AL/WI, BB/BZ, BU/NW, CC/CA, DS/VG, EG/WH, HC/LI, HG/CG, MR/SP, PC/ST, RB/HV, RB/MB, RW/BK, TA/CU, WB/MB	0.027	Order by the lb.
* A	SC215	Alum. 15" Coil	AD, CD, CP, FR, LN, SS, SI, WH	0.027	Order by the lb.
Α	SC215	Alum. 15" Coil	50/80, 80/RB, AL/WI, BB/BZ, BU/NW, CC/CA, DS/VG, EG/WH, HC/LI, HG/CG MR/SP, PC/ST, PH/WH, RB/HV, RB/MB, RS/DM, RW/BK, S7/WH, TA/CU, TB/BB, WB/HV, WB/MB, WH/HV, WT/CA	0.027	Order by the lb.
A	SC31178	Alum. 11-7/8" Coil	AL, BU, BZ, CA, DS, FR, HV, MS, PC, RB, ST, TB, WH, WI	0.032	Order by the lb.
A	SC315	Alum. 15" Coil	AL, BU, BZ, CA, DS, FR, HV, MS, PC, RB, ST, TB, WH, WI	0.032	Order by the lb.
C	SC21178	Copper 11-7/8" Coil	Copper	16 oz	Order by the lb.
C	SC215	Copper 15" Coil	Copper	16 oz	Order by the lb.
A - C	SC31178 SC315	Alum. 11-7/8" Coil Alum. 15" Coil Copper 11-7/8" Coil	MR/SP, PC/ST, PH/WH, RB/HV, RB/MB, RS/DM, RW/BK, S7/WH, TA/CU, TB/BB, WB/HV, WB/MB, WH/HV, WT/CA AL, BU, BZ, CA, DS, FR, HV, MS, PC, RB, ST, TB, WH, WI AL, BU, BZ, CA, DS, FR, HV, MS, PC, RB, ST, TB, WH, WI Copper	0.032 0.032	Order by the l

Min. of 25 lbs./Max. of 150 lbs.

***NOTE:** One week extended lead-time for these spin down coil colors.

As an extra service, we'll spin down small quantities of a slow moving color on a special order basis. Minimum quantity is 25 lbs.

Please note, once order is activated, no returns or changes can be made.

Rainware & Accessories Colors:

COLOR	CODE	COLOR	CODE	COLOR	CODE	COLOR	CODE	COLOR	CODE
NX ALMOND	AD	COPPER PENNY	СР	HERITAGE CREAM	HC	REDWOOD	RW*	TAHOE BLUE	TA*
ALMOND	AL	COUNTRY BLUE	CU*	NX LINEN	LN	ROSEWOOD	RS	TERRA BRONZE	TB
BEAVER BROWN	BB*	DESERT MAUVE	DM	LINEN	LI	ROYAL BROWN	RB*	VICTORIAN GREY	VG*
BLACK	BK*	DESERT SAND	DS*	MARINE GREEN	MR	RUSTIC COPPER	M2**	WEATHERED BRON	IZE WB
BRONZE	BZ	NX DUNE	CD	MONTANA SUEDE	MS	NX SAND STONE	SS	WHEAT	WT
BUCKSKIN	BU	EVERGREEN	EG*	MUSKET BROWN	MB	SANDTONE	ST	WICKER	WI*
CAMEO	CA	FROST	FR	NORWEGIAN WOOD	NW	SEA BLUE	S7	30 WHITE	WH*
CHARCOAL GREY	CG*	HARBOR GREY	HG*	PEBBLESTONE CLAY	PC*	NX SIERRA	SI	50 WHITE	50
CLASSIC CREAM	CC*	HARVEST BROWN	HV*	PEACH	PH	SPANISH GREEN	SP	80 WHITE	80



LODI PLANT

Gutter - Plain	Part #	Description	Colors	Nom. Gauge/ Thickness	Pieces Length	Pieces/ Box
	PGUPW520	Bond. 5-1/4 Gutter-PW	Bond.	26 ga	20′	Order by the pc.
	PGUPW525	Bond. 5-1/4 Gutter-PW	Bond.	26 ga	25′	Order by the pc.
	PGUPW530	Bond. 5-1/4 Gutter-PW	Bond.	26 ga	30′	Order by the pc.
	PGUPW720	Bond. 7-1/4 Gutter-PW	Bond.	26 ga	20′	Order by the pc.
	PGUPW725	Bond. 7-1/4 Gutter-PW	Bond.	26 ga	25′	Order by the pc.
	PGUPW730	Bond. 7-1/4 Gutter-PW	Bond.	26 ga	30′	Order by the pc.

Note: Also available without wing.

Gutter - Curved	Part #	Description	Colors	Nom. Gauge/ Thickness	Pieces Length	Pieces/ Box
	PGUCW525	Bond. 5-1/4 Gutter-CW	Bond.	26 ga	25′	Order by the pc.
	PGUCW720	Bond. 7-1/4 Gutter-CW	Bond.	26 ga	20′	Order by the pc.
	PGUCW725	Bond. 7-1/4 Gutter-CW	Bond.	26 ga	25′	Order by the pc.
	PGUCW730	Bond. 7-1/4 Gutter-CW	Bond.	26 ga	30′	Order by the pc.
	Note: Also a	vailable without wing.				

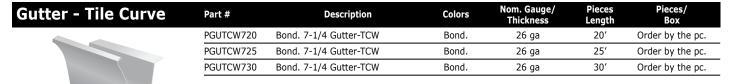
Gutter - Decco	Part #	Description	Colors	Nom. Gauge/ Thickness	Pieces Length	Pieces/ Box
	PGUDW520	Bond. 5-1/4 Gutter-DW	Bond.	26 ga	20′	Order by the pc.
	PGUDW525	Bond. 5-1/4 Gutter-DW	Bond.	26 ga	25′	Order by the pc.
	PGUDW530	Bond. 5-1/4 Gutter-DW	Bond.	26 ga	30′	Order by the pc.
	PGUDW720	Bond. 7-1/4 Gutter-DW	Bond.	26 ga	20′	Order by the pc.
	PGUDW725	Bond. 7-1/4 Gutter-DW	Bond.	26 ga	25′	Order by the pc.
	PGUDW730	Bond. 7-1/4 Gutter-DW	Bond.	26 ga	30′	Order by the pc.
	PGUDW4R720	Bond. 7-1/4 Gutter-DW 4 Rib	Bond.	26 ga	20′	Order by the pc.
	PGUDW4R725	Bond. 7-1/4 Gutter-DW 4 Rib	Bond.	26 ga	25′	Order by the pc.
	PGUDW4R730	Bond. 7-1/4 Gutter-DW 4 Rib	Bond.	26 ga	30′	Order by the pc.
	Note: Also av	ailable without wing.				

Gutter - Tile Plain	Part #	Description	Colors	Nom. Gauge/ Thickness	Pieces Length	Pieces/ Box
	PGUTW720	Bond. 7-1/4 Gutter-TW	Bond.	26 ga	20'	Order by the pc.
	PGUTW725	Bond. 7-1/4 Gutter-TW	Bond.	26 ga	25′	Order by the pc.
	PGUTW730	Bond. 7-1/4 Gutter-TW	Bond.	26 ga	30′	Order by the pc.

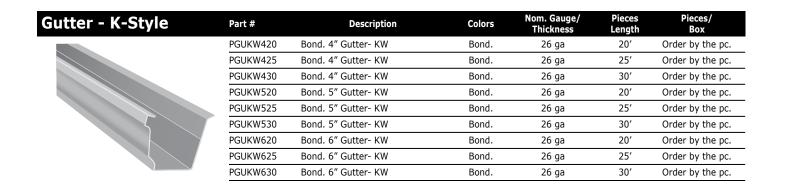


NORANDEX Gutters

LODI PLANT



Gutter - Tile Decco	Part #	Description	Colors	Nom. Gauge/ Thickness	Pieces Length	Pieces/ Box
	PGUTDW720	Bond. 7-1/4" Gutter-TDW	Bond.	26 ga	20'	Order by the pc.
	PGUTDW725	Bond. 7-1/4" Gutter-TDW	Bond.	26 ga	25′	Order by the pc.
	PGUTDW730	Bond. 7-1/4" Gutter-TDW	Bond.	26 ga	30′	Order by the pc.
	PGUTDW4725	Bond. 7-1/4" Gutter-TDW 4 Rib	Bond.	26 ga	25′	Order by the pc.
	PGUTDW4730	Bond. 7-1/4" Gutter-TDW 4 Rib	Bond.	26 ga	30′	Order by the pc.



End Cap Reference Chart

FASCIA & DECCO STYLE END CAPS



51/4" Fascia End Cap



71/4" Fascia End Cap Notched for roof tile applications.



Fascia Gutter PGUPW - -



Gutter Decco PGUDW - -



Tile Decco Gutter PGUTDW - -

GEC52LML Galv. 5¼" Left End Cap GEC52RML Galv. 5¼" Right End Cap

71/4" end caps are notched in back for roof tile applications.

GEC72LML Galv. 7¼" Left End Cap GEC72RML Galv. 7¼" Right End Cap PEC72L Bond. 7¼" Left End Cap PEC72R Bond. 7¼" Right End Cap

CURVED STYLE END CAPS



51/4" Curved End Cap



71/4" Curved End Cap Notched for roof tile applications.



Curved Gutter PGUCW - -



Tile Curved Gutter PGUTCW - -

GEC52LCML Galv. 5¼" Left End Cap Curved GEC52RCML Galv. 5¼" Right End Cap Curved

 $7\frac{1}{4}$ " end caps are notched in back for roof tile applications.

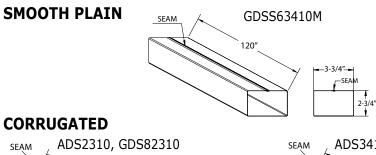
GEC72LCML Galv. 7¼" Left End Cap Curved GEC72RCML Galv. 7¼" Right End Cap Curved PEC72LC Bond. 7¼" Left End Cap Curved PEC72RC Bond. 7¼" Right End Cap Curved

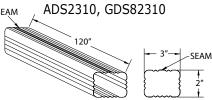


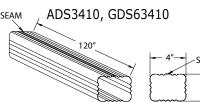
NORANDEX Downspouts

LODI PLANT

Downspouts	Part #	Description	Colors	Nom. Gauge/ Thickness	Piece Length	Pieces/ Box	Boxes/ Pallet
_	ADS238	Alum. D/S 2 x 3 Corrugated 8'	(Listed Below)	0.019	8′	10	28
	ADS238M2	Alum. D/S 2 x 3 Corrugated 8'	M2 (Premium Color)	0.019	8′	10	28
	ADS2310	Alum. D/S 2 x 3 Corrugated 10'	(Listed Below)	0.019	10′	10	28
	ADS2310M2	Alum. D/S 2 x 3 Corrugated 10'	M2 (Premium Color)	0.019	10′	10	28
	ADS3410	Alum. D/S 3 x 4 Corrugated 10'	*(Listed Below)	0.019	10′	10	15
	ADS3410M2	Alum. D/S 3 x 4 Corrugated 10'	M2 (Premium Color)	0.019	10′	10	15
	ADS24510	Alum. D/S 4 x 5 Corrugated 10'	RB, WH	0.027	10′	6	
	*Also availal	ole in Montana Suede (MS)					
	GDS61210	Galv. D/S 1-3/4 x 2-3/4 Steel Painted 10'	(Steel Colors Below)	26 ga	10′	10	
	GDS61210ML	Galv. D/S 1-3/4 x 2-3/4 Steel Plain 10'	Mill	26 ga	10′	10	
	GDS61211ML	Galv. D/S 1-3/4 x 2-3/4 Steel Plain 11'	Mill	26 ga	11'	10	
	GDS82310	Galv. D/S 2 x 3 Steel Corrugated Painted 10	' (Steel Colors Below)	28 ga	10'	10	
	GDS82310PR	Galv. D/S 2 x 3 Steel Corrugated Painted 10)' Prime	28 ga	10′	10	
	GDS82310ML	Galv. D/S 2 x 3 Steel Corrugated Plain 10'	Mill	28 ga	10′	10	
	GDS63410	Galv. D/S 3 x 4 Steel Corrugated Painted 10	*(Steel Colors Below)	26 ga	10'	5	
	GDS63410ML	Galv. D/S 3 x 4 Steel Corrugated Plain 10'	Mill	26 ga	10'	5	
	GDSS63410M	Galv. D/S 3 x 4 Steel Smooth Plain 10'	Mill	26 ga	10'	5	
	*Note: Exten	ded lead time required for this part in the	ese colors.				
	PDS61210	Bond. D/S 1-3/4 x 2-3/4 Plain 10'	Bond.	26 ga	10′	10	
	PDS61211	Bond. D/S 1-3/4 x 2-3/4 Plain 11'	Bond.	26 ga	11'	10	
	PDS61212	Bond. D/S 1-3/4 x 2-3/4 Plain 12'	Bond.	26 ga	12′	10	
	PDS61220	Bond. D/S 1-3/4 x 2-3/4 Plain 20'	Bond.	26 ga	20′	10	
	PDS61222	Bond. D/S 1-3/4 x 2-3/4 Plain 22'	Bond.	26 ga	22′	10	
	PDS62310	Bond. D/S 2 x 3 Plain 10'	Bond.	26 ga	10′	10	
	PDS63410	Bond. D/S 3 x 4 Plain 10'	Bond.	26 ga	10'	10	
	PDSW61211	Bond. D/S 1-3/4 x 2-3/4 Plain 11'	Bond.	26 ga	11'	10	
	CDS2310	Copper D/S 2 x 3 Corrugated 10'	Copper	10 oz	10′	10	
	CDS3410	Copper D/S 3 x 4 Corrugated 10'	Copper	10 oz	10'	10	







Rainware & Accessories Colors:

COLOR	CODE	COLOR	CODE	COLOR	CODE	COLOR	CODE	COLOR	CODE
NX ALMOND	AD	COPPER PENNY	CP	HERITAGE CREAM	HC	REDWOOD	RW*	TAHOE BLUE	TA*
ALMOND	AL	COUNTRY BLUE	CU*	NX LINEN	LN	ROSEWOOD	RS	TERRA BRONZE	TB
BEAVER BROWN	BB*	DESERT MAUVE	DM	LINEN	LI	ROYAL BROWN	RB*	VICTORIAN GREY	VG*
BLACK	BK*	DESERT SAND	DS*	MARINE GREEN	MR	RUSTIC COPPER	M2**	WEATHERED BRON	IZE WB
BRONZE	BZ	NX DUNE	CD	MONTANA SUEDE	MS	NX SAND STONE	SS	WHEAT	WT
BUCKSKIN	BU	EVERGREEN	EG*	MUSKET BROWN	MB	SANDTONE	ST	WICKER	WI*
CAMEO	CA	FROST	FR	NORWEGIAN WOOD	NW	SEA BLUE	S7	30 WHITE	WH*
CHARCOAL GREY	CG*	HARBOR GREY	HG*	PEBBLESTONE CLAY	PC*	NX SIERRA	SI	50 WHITE	50
CLASSIC CREAM	CC*	HARVEST BROWN	HV*	PEACH	PH	SPANISH GREEN	SP	80 WHITE	80

^{*}Available in STEEL (extended lead-time)

^{**}Rustic Copper is a PREMIUM color. NOTE: Rustic Copper (M2) accessories, including miters and end caps, may display paint finish variations due to the metallic painting process, which may affect matching components.

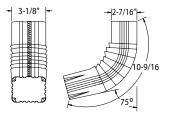
LODI PLANT

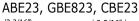
Elbows

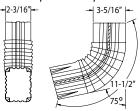
Part #	Description	Colors	Nom. Gauge Thickness	/ Pieces/ Box
AAE23	Alum. 2 x 3 A Corrugated Elbow	(Listed Below)	0.019	30
AAE23M2	Alum. 2 x 3 A Corrugated Elbow	M2 (Premium Color)	0.019	30
ABE23	Alum. 2 x 3 B Corrugated Elbow	(Listed Below)	0.019	30
ABE23M2	Alum. 2 x 3 B Corrugated Elbow	M2 (Premium Color)	0.019	30
AAE34	Alum. 3 x 4 A Corrugated Elbow	(Listed Below)	0.019	30
AAE34M2	Alum. 3 x 4 A Corrugated Elbow	M2 (Premium Color)	0.019	30
ABE34	Alum. 3 x 4 B Corrugated Elbow	(Listed Below)	0.019	30
ABE34M2	Alum. 3 x 4 B Corrugated Elbow	M2 (Premium Color)	0.019	30
AAE245	Alum. 4 x 5 A Corrugated Elbow	RB, WH	0.019	9
ABE245	Alum. 4 x 5 A Corrugated Elbow	RB, WH	0.019	9
GAE812ML	Galv. 1-3/4 x 2-3/4 A Plain Elbow	Mill	28 ga	30
GBE812ML	Galv. 1-3/4 x 2-3/4 B Plain Elbow	Mill	28 ga	30
GAE823	Galv. 2 x 3 A Corrugated Elbow	(Steel Colors Below)	28 ga	30
GBE823	Galv. 2 x 3 B Corrugated Elbow	(Steel Colors Below)	28 ga	30
GAE823ML	Galv. 2 x 3 A Corrugated Elbow	Mill	28 ga	30
GBE823ML	Galv. 2 x 3 B Corrugated Elbow	Mill	28 ga	30
GAE823PR	Galv. 2 x 3 A Corrugated Elbow	Prime	28 ga	30
GBE823PR	Galv. 2 x 3 B Corrugated Elbow	Prime	28 ga	30
GAE634	Galv. 3 x 4 A Corrugated Elbow	*(Steel Colors Below)	26 ga	30
GBE634	Galv. 3 x 4 B Corrugated Elbow	*(Steel Colors Below)	26 ga	30
GAE6734ML	Galv. 3 x 4 A Smooth Elbow	Mill	26 ga	20
GBE6734ML	Galv. 3 x 4 B Smooth Elbow	Mill	26 ga	20
PAE12	Bond. 1-3/4 x 2-3/4 Smooth A Elbow	Bond.	26 ga	20
CA/BE23	Copper 2 x 3 A/B Corrugated Elbow	Copper	10 oz	Order by the pc.
CA/BE34	Copper 3 x 4 A/B Corrugated Elbow	Copper	10 oz	Order by the pc.

*Note: Extended lead time required for this part in these colors.

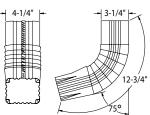
AAE23, GAE823, CAE23



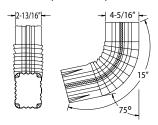




AAE34, GAE634, CAE34



ABE34, GBE634, CBE34



Variable degree elbows are used to go
around obstructions (ledge jumpers)
or transition to the slope of the roof.
Number of crimps to create angle can
vary with manufacturer.

Variable Deg. Elbows

Part #	Description	Colors	Nom. Gauge/ Thickness	Pieces/ Box
AAE423	Alum. 2 x 3 A Var Deg Elbow 45°	(Listed Below)	0.019	30
ABE423	Alum. 2 x 3 B Var Deg Elbow 45°	(Listed Below)	0.019	30
AAE923	Alum. 2 x 3 A Var Deg Elbow 90°	(Listed Below)	0.019	24
ABE923	Alum. 2 x 3 B Var Deg Elbow 90°	(Listed Below)	0.019	24
GAE8412ML	Galv. 1-3/4 x 2-3/4 Smooth A Var Deg Elbow 45	° Mill	28 ga	20
GAE8912ML	Galv. 1-3/4 x 2-3/4 Smooth A Var Deg Elbow 90	° Mill	28 ga	20
GAE8423ML	Galv. 2 x 3 Smooth A Var Deg Elbow 45°	Mill	28 ga	20
GAE8623ML	Galv. 2 x 3 Smooth A Var Deg Elbow 60°	Mill	28 ga	20
GAE63490ML	Galv. 3 x 4 Smooth A Var Deg Elbow 90°	Mill	26 ga	30
PAE412	Bond. 1-3/4 x 2-3/4 Smooth A Var Deg Elbow 4	5° Bond.	26 ga	20
PAE612	Bond. 1-3/4 x 2-3/4 Smooth A Var Deg Elbow 6	0° Bond.	26 ga	20
PAE912	Bond. 1-3/4 x 2-3/4 Smooth A Var Deg Elbow 90	0° Bond.	26 ga	20

Rainware & Accessories Colors:

COLOR	CODE	COLOR	CODE	COLOR	CODE	COLOR	CODE	COLOR	CODE
NX ALMOND	AD	COPPER PENNY	CP	HERITAGE CREAM	HC	REDWOOD	RW*	TAHOE BLUE	TA*
ALMOND	AL	COUNTRY BLUE	CU*	NX LINEN	LN	ROSEWOOD	RS	TERRA BRONZE	TB
BEAVER BROWN	BB*	DESERT MAUVE	DM	LINEN	LI	ROYAL BROWN	RB*	VICTORIAN GREY	VG*
BLACK	BK*	DESERT SAND	DS*	MARINE GREEN	MR	RUSTIC COPPER	M2**	WEATHERED BRON	IZE WB
BRONZE	BZ	NX DUNE	CD	MONTANA SUEDE	MS	NX SAND STONE	SS	WHEAT	WT
BUCKSKIN	BU	EVERGREEN	EG*	MUSKET BROWN	MB	SANDTONE	ST	WICKER	WI*
CAMEO	CA	FROST	FR	NORWEGIAN WOOD	NW	SEA BLUE	S7	30 WHITE	WH*
CHARCOAL GREY	CG*	HARBOR GREY	HG*	PEBBLESTONE CLAY	PC*	NX SIERRA	SI	50 WHITE	50
CLASSIC CREAM	CC*	HARVEST BROWN	HV*	PEACH	PH	SPANISH GREEN	SP	80 WHITE	80

^{*}Available in STEEL (extended lead-time)

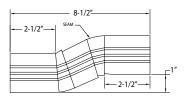
NORANDEX Offsets

LODI PLANT

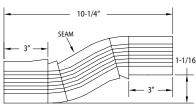
Offsets

We have several varieties of offset downspout connections to transition gracefully over a brick ledge. You can eliminate the awkward look of a twopiece configuration with our choice of 1" to 6" away-fromthe-wall options.

ABO1123A A-Offset



ABO1134A A-Offset



Part #	Description	Colors	Nom. Gauge/ Thickness	Pieces/ Box
ABO2A23A	Alum. Brickledge Offsets (2 pc.) 2 x 3 A's, 4 Crimps 45°	(Listed Below)	0.019	18 pcs./9 sets
ABO2A23B	Alum. Brickledge Offsets (2 pc.) 2 x 3 B's, 3 Crimps 45°	(Listed Below)	0.019	18 pcs./9 sets
ABO2A34A	Alum. Brickledge Offsets (2 pc.) 3 x 4 A's, 3 Crimps 45°	*(Listed Below)	0.019	18 pcs./9 sets
ABO2A34B	Alum. Brickledge Offsets (2 pc.) 3 x 4 B's, 3 Crimps 45°	*(Listed Below)	0.019	18 pcs./9 sets
ABO1123A	Alum. 2 x 3 - 1" Offset A's	*(Listed Below)	0.019	24
ABO1223A	Alum. 2 x 3 - 2" Offset A's	(Listed Below)	0.019	24
ABO1223AM2	Alum. 2 x 3 - 2" Offset A's	M2 (Premium Color)		24
ABO1223B	Alum. 2 x 3 - 2" Offset B's	(Listed Below)	0.019	24
ABO1423A	Alum. 2 x 3 - 4" Offset A's	(Listed Below)	0.019	20
ABO1423AM2	Alum. 2 x 3 - 4" Offset A's	M2 (Premium Color)		20
ABO1423B	Alum. 2 x 3 - 4" Offset B's	(Listed Below)	0.019	20
ABO1134A	Alum. 3 x 4 - 1" Offset A's	(Listed Below)	0.019	24
ABO1134AM2	Alum. 3 x 4 - 1" Offset A's	M2 (Premium Color)		24
ABO1134B	Alum. 3 x 4 - 1" Offset B's	(Listed Below)	0.019	24
ABO1234A	Alum. 3 x 4 - 2" Offset A's	(Listed Below)	0.019	24
ABO1234AM2	Alum. 3 x 4 - 2" Offset A's	M2 (Premium Color)		24
ABO1234AM2 ABO1234B	Alum. 3 x 4 - 2" Offset A's	(Listed Below)	0.019	24
ABO1334A	Alum. 3 x 4 - 2 Offset B's	(Listed Below)	0.019	24
	Alum. 3 x 4 - 3" Offset A's	M2 (Premium Color)		24
ABO1334AM2 ABO1334B		<u> </u>		24
	Alum. 3 x 4 - 3" Offset B's	(Listed Below)	0.019	
ABO1434A	Alum. 3 x 4 - 4" Offset A's	(Listed Below)		20
ABO1434AM2	Alum. 3 x 4 - 4" Offset A's	M2 (Premium Color)		20
ABO1434B		(Listed Below)	0.019	20
ABO1323A	Alum. 2 x 3 - 3" Offset A's	*(Listed Below)	0.019	24
ABO1323B		*(Listed Below)	0.019	24
ABO1523A	Alum. 2 x 3 - 5" Offset A's	*(Listed Below)	0.019	20
ABO1523B		*(Listed Below)	0.019	20
ABO1623A	Alum. 2 x 3 - 6" Offset A's	*(Listed Below)	0.019	20
ABO1623B	Alum. 2 x 3 - 6" Offset B's	*(Listed Below)	0.019	20
ABO1534A	Alum. 3 x 4 - 5" Offset A's	*(Listed Below)	0.019	20
ABO1534B	Alum. 3 x 4 - 5" Offset B's	*(Listed Below)	0.019	20
ABO1634A	Alum. 3 x 4 - 6" Offset A's	*(Listed Below)	0.019	20
ABO1634B	Alum. 3 x 4 - 6" Offset B's	*(Listed Below)	0.019	20
GBO1123A	Galv. 2 x 3 - 1" Offset A's	(Steel Colors Below)		24
GBO1123B		(Steel Colors Below)		24
GBO1334B	Galv. 3 x 4 - 3" Offset B's	HV, WH	26 ga	24
GAOE823	Galv. 2 x 3 - 3" Offset Elbow A's	HV, WH	28 ga	24
GBOE823	Galv. 2 x 3 - 3" Offset Elbow B's	HV, WH	28 ga	24
GAOE34	Galv. 3 x 4 - 3" Offset Elbow A's	HV, WH	26 ga	24
GBOE34	Galv. 3 x 4 - 3" Offset Elbow B's	HV, WH	26 ga	24
CBO1223A	Copper 2 x 3 - 2" Offset A's	Copper	10 oz	Order by the pc.
CBO1323A	Copper 2 x 3 - 3" Offset A's	Copper	10 oz	Order by the pc.
CBO1423A	Copper 2 x 3 - 4" Offset A's	Copper	10 oz	Order by the pc.
" CBO1134A	Copper 3 x 4 - 1" Offset A's	Copper	10 oz	Order by the pc.
CBO1234A	Copper 3 x 4 - 2" Offset A's	Copper	10 oz	Order by the pc.
CBO1334A	Copper 3 x 4 - 3" Offset A's	Copper	10 oz	Order by the pc.
CBO1434A	Copper 3 x 4 - 4" Offset A's	Copper	10 oz	Order by the pc.
CBO1634A	Copper 3 x 4 - 6" Offset A's	Copper	10 oz	Order by the pc.
*Not available	in Rustic Copper (M2).			

^{*}Not available in Rustic Copper (M2).

Rainware & Accessories Colors:

COLOR	CODE	COLOR	CODE	COLOR	CODE	COLOR	CODE	COLOR	CODE
NX ALMOND	AD	COPPER PENNY	СР	HERITAGE CREAM	HC	REDWOOD	RW*	TAHOE BLUE	TA*
ALMOND	AL	COUNTRY BLUE	CU*	NX LINEN	LN	ROSEWOOD	RS	TERRA BRONZE	TB
BEAVER BROWN	BB*	DESERT MAUVE	DM	LINEN	LI	ROYAL BROWN	RB*	VICTORIAN GREY	VG*
BLACK	BK*	DESERT SAND	DS*	MARINE GREEN	MR	RUSTIC COPPER	M2**	WEATHERED BRON	IZE WB
BRONZE	BZ	NX DUNE	CD	MONTANA SUEDE	MS	NX SAND STONE	SS	WHEAT	WT
BUCKSKIN	BU	EVERGREEN	EG*	MUSKET BROWN	MB	SANDTONE	ST	WICKER	WI*
CAMEO	CA	FROST	FR	NORWEGIAN WOOD	NW	SEA BLUE	S7	30 WHITE	WH*
CHARCOAL GREY	CG*	HARBOR GREY	HG*	PEBBLESTONE CLAY	PC*	NX SIERRA	SI	50 WHITE	50
CLASSIC CREAM	CC*	HARVEST BROWN	HV*	PEACH	PH	SPANISH GREEN	SP	80 WHITE	80

^{*}Available in STEEL (extended lead-time)

**Rustic Copper is a PREMIUM color. NOTE: Rustic Copper (M2) accessories, including miters and end caps, may display paint finish variations due to the metallic painting process, which may affect matching components.



NORANDEX Downspout Accessories

LODI PLANT



Part #	Description	Colors	Nom. Gauge/ Thickness	Pieces/ Box
ALH23WH	Alum. 2 x 3 Leader Head - 9 x 7 Opening	WH	0.027	15
ALH34WH	Alum. 3 x 4 Leader Head - 10 x 6 Opening	WH	0.027	6
GLH12ML	Galv. 1-3/4 x 2-3/4 Leader Head - 10 x 5 Openi	ing Mill	26 ga	Order by the pc.
GLH23ML	Galv. 2 x 3 Leader Head - 9 x 7 Opening	Mill	26 ga	Order by the pc.
GLH34ML	Galv. 3 x 4 Leader Head - 9 x 7 Opening	Mill	26 ga	Order by the pc.
CCH3	Copper 3" Conductor Head	Copper	16 oz	Order by the pc.

Outlets	Part #	Description	Colors	Nom. Gauge/ Thickness	Pieces/ Box
Rectangle	AOOV34ML	Alum. 4" Oval Outlet	*	0.019	50
Outlet	AORE23ML	Alum. 2 x 3 Rectangle Outlet	*	0.019	30
Oddiet	AORE34ML	Alum. 3 x 4 Rectangle Outlet	*	0.019	50
	AORE45ML	Alum. 4 x 5 Rectangle Outlet	*	0.019	50
	GOOV3ML	Galv. 3" Oval Outlet	Mill	28 ga	50
Oval	GORE12ML	Galv. 1-3/4 x 2-3/4 Rectangle Outlet	Mill		50
Outlet	CORE23	Copper 2 x 3 Rectangle Outlet	Copper	16 oz	Order by the pc.
	CORE34	Copper 3 x 4 Rectangle Outlet	Copper	16 oz	Order by the pc.
	*NOTE: Alum	inum outlets made with mill or painted finish	per manufacturer'	s discretion.	

Wire Strainers	Part #	Description	Colors	Pieces/ Box	
	GWS2	Galv. 2" Wire Strainer	Mill	50	
	GWS3	Galv. 3" Wire Strainer	Mill	50	

Y Adapters	Part #	Description	Colors	Nom. Gauge/ Thickness	Pieces/ Box
	AYA23	Alum. 2 x 3 Y Adapter	RB, WH	0.019	10
	AYA34	Alum. 3 x 4 Y Adapter	RB, WH	0.019	10

Y Diverters	Part #	Description	Colors	Nom. Gauge/ Thickness	Pieces/ Box
6	AYD23	Alum. 2 x 3 Y Diverter	RB, WH	0.019	10
	AYD34	Alum. 3 x 4 Y Diverter	RB, WH	0.019	10
T.A.					



NORANDEX[®] Downspout Accessories

LODI PLANT

Funnels	Part #	Description	Colors	Nom. Gauge/ Thickness	Pieces/ Box	
	AFN23	Alum. 2 x 3 Funnel	RB, WH	0.018	12	
	AFN34RB	Alum. 3 x 4 Funnel	RB	0.018	12	

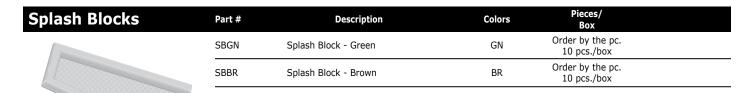


Part #	Description	Colors	Nom. Gauge Thickness	/ Pieces/ Box
ADSPB23	Alum. 2 x 3 Pipe Band	(Listed Below)	0.019	100
ADSPB34	Alum. Pipe Band, Fits 2 x 3 & 3 x 4	(Listed Below)	0.019	100
ADSPB34M2	Alum. Pipe Band, Fits 2 x 3 & 3 x 4	M2 (Premium Color)	0.019	100
APC1	Alum. 2 x 3 Pipe Cleat	RB, WH	0.019	100
ADSCP23	Alum. 2 x 3 Clip	*(Listed Below)	0.032	100
ADSCP34	Alum. 3 x 4 Clip	(Listed Below)	0.032	50
*Also availab	le in Montana Suede (MS).			
GDSPB12	Galv. 1-3/4 x 2-3/4 Leader Strap	BB, BK, CC, CG, CU, DS, EG, HG HV, PC, RB, RW, TA, VG, WH, W		100
GDSPB12ML	Galv. 1-3/4 x 2-3/4 Leader Strap	Mill	26 ga	100
GDSPB23	Galv. 2 x 3 Pipe Band	(Steel Colors Below)	26 ga	100
GDSPB23ML	Galv. 2 x 3 Leader Strap	Mill	26 ga	100
GDSPB34	Galv. Pipe Band, Fits 2 x 3 & 3 x 4	(Steel Colors Below)	26 ga	100
GDSPB34ML	Galv. 3 x 4 Leader Strap	Mill	26 ga	100
GDSPB46ML	Galv. 4 x 6 Pipe Band	Mill	26 ga	100
CDSCP23	Copper 2 x 3 Clip	Copper	16 oz	Order by the pc.



Downspout Hinges

Part #	Description	Colors	Pairs/ Bag	Bags/ Box	Pairs/ Box
AZHWH	Aluminum 2 x 3 / 3 x 4 Zip Hinge	WH	12 pairs	20	240 pairs



Rainware & Accessories Colors:

COLOR	CODE	COLOR	CODE	COLOR	CODE	COLOR	CODE	COLOR	CODE
NX ALMOND	AD	COPPER PENNY	CP	HERITAGE CREAM	HC	REDWOOD	RW*	TAHOE BLUE	TA*
ALMOND	AL	COUNTRY BLUE	CU*	NX LINEN	LN	ROSEWOOD	RS	TERRA BRONZE	TB
BEAVER BROWN	BB*	DESERT MAUVE	DM	LINEN	LI	ROYAL BROWN	RB*	VICTORIAN GREY	VG*
BLACK	BK*	DESERT SAND	DS*	MARINE GREEN	MR	RUSTIC COPPER	M2**	WEATHERED BRON	ZE WB
BRONZE	BZ	NX DUNE	CD	MONTANA SUEDE	MS	NX SAND STONE	SS	WHEAT	WT
BUCKSKIN	BU	EVERGREEN	EG*	MUSKET BROWN	MB	SANDTONE	ST	WICKER	WI*
CAMEO	CA	FROST	FR	NORWEGIAN WOOD	NW	SEA BLUE	S7	30 WHITE	WH*
CHARCOAL GREY	CG*	HARBOR GREY	HG*	PEBBLESTONE CLAY	PC*	NX SIERRA	SI	50 WHITE	50
CLASSIC CREAM	CC*	HARVEST BROWN	HV*	PEACH	PH	SPANISH GREEN	SP	80 WHITE	80

*Available in STEEL (extended lead-time)

**Rustic Copper is a PREMIUM color. NOTE: Rustic Copper (M2) accessories, including miters and end caps, may display paint finish variations due to the metallic painting process, which may affect matching components.



LODI PLANT

Extreme™ Miters	Part #	Description	Colors	Nom. Gauge/ Thickness	Pieces/ Box	
	AEM5	Alum. 5" Extreme™ Miter	RB, WH, 80	0.019	10	
Extreme™	AEM6WH	Alum. 6" Extreme™ Miter	WH	0.019	10	
Miter						

Box Miters	Part #	Description	Colors	Nom. Gauge/ Thickness	Pieces/ Box			
	ABM5I	Alum. 5" Inside K Box Miter	(Listed Below)	0.019	20			
De	ABM5IM2	Alum. 5" Inside K Box Miter	M2 (Premium Color)	0.019	20			
	x Miter ABM50	Alum. 5" Outside K Box Miter	(Listed Below)	0.019	20			
	nside ABM50M2	Alum. 5" Outside K Box Miter	M2 (Premium Color)	0.019	20			
	ABM6I	Alum. 6" Inside K Box Miter	*(Listed Below)	0.019	20			
Box Miter	ABM6IM2	Alum. 6" Inside K Box Miter	M2 (Premium Color)	0.019	20			
Outside	ABM60	Alum. 6" Outside K Box Miter	*(Listed Below)	0.019	20			
Gutsius	ABM6OM2	Alum. 6" Outside K Box Miter	M2 (Premium Color)	0.019	20			
	*Also availa	*Also available in Montana Suede (MS)						
	CBM5I	Copper 5" Inside K Box Miter	Copper	16 oz	Order by the pc.			
	CBM50	Copper 5" Outside K Box Miter	Copper	16 oz	Order by the pc.			
	CBM6I	Copper 6" Inside K Box Miter	Copper	16 oz	Order by the pc.			
	CBM60	Copper 6" Outside K Box Miter	Copper	16 oz	Order by the pc.			

Nom. Gauge/ Pieces/ **Bay Miters** Part # Description Colors **Thickness** Box ABY5I - -(Listed Below) 0.019 Alum. 5" Inside K Bay Miter 20 Bay Miter ABY5IM2 Alum. 5" Inside K Bay Miter M2 (Premium Color) 0.019 20 45° Inside ABY50 - -Alum. 5" Outside K Bay Miter (Listed Below) 0.019 20 Alum. 5" Outside K Bay Miter ABY5OM2 M2 (Premium Color) 0.019 20 ABY6I - -Alum. 6" Inside K Bay Miter (Listed Below) 0.019 20 Bay Miter ABY6IM2 Alum. 6" Inside K Bay Miter 20 M2 (Premium Color) 0.019 45° Outside ABY60 - -0.019 20 Alum. 6" Outside K Bay Miter (Listed Below) ABY6OM2 Alum. 6" Outside K Bay Miter M2 (Premium Color) 0.019 20 CBY5I Copper 5" Inside K Bay Miter Copper 16 oz Order by the pc. CBY50 Copper 5" Outside K Bay Miter Order by the pc. Copper 16 oz CBY6I Copper 6" Inside K Bay Miter Order by the pc. Copper 16 oz CBY60 Copper 6" Outside K Bay Miter 16 oz Order by the pc. Copper

Nom. Gauge/ Strip Miters Part # Description Colors **Thickness** Box ASM5I - -Alum. 5" Inside K Strip Miter (Listed Below) 0.027 20 Strip Miter ASM5IM2 Alum. 5" Inside K Strip Miter 0.027 20 M2 (Premium Color) 90° Inside ASM50 - -Alum. 5" Outside K Strip Miter (Listed Below) 0.027 20 ASM50M2 Alum. 5" Outside K Strip Miter 0.027 20 M2 (Premium Color) ASM6I - -Alum. 6" Inside K Strip Miter (Listed Below) 0.027 20 Strip Miter ASM6IM2 Alum. 6" Inside K Strip Miter M2 (Premium Color) 0.027 20 90° Outside ASM60 - -Alum. 6" Outside K Strip Miter (Listed Below) 0.027 20 ASM60M2 Alum. 6" Outside K Strip Miter M2 (Premium Color) 0.027 20 CSM5I Copper 5" Inside K Strip Miter Copper 16 oz Order by the pc. CSM50 Copper 5" Outside K Strip Miter Copper 16 oz Order by the pc. CSM6I Copper 6" Inside K Strip Miter Copper 16 oz Order by the pc. Copper 6" Outside K Strip Miter Order by the pc. CSM60 Copper 16 oz

Rainware & Accessories Colors:

COLOR	CODE	COLOR	CODE	COLOR	CODE	COLOR	CODE	COLOR	CODE
NX ALMOND	AD	COPPER PENNY	CP	HERITAGE CREAM	HC	REDWOOD	RW*	TAHOE BLUE	TA*
ALMOND	AL	COUNTRY BLUE	CU*	NX LINEN	LN	ROSEWOOD	RS	TERRA BRONZE	TB
BEAVER BROWN	BB*	DESERT MAUVE	DM	LINEN	LI	ROYAL BROWN	RB*	VICTORIAN GREY	VG*
BLACK	BK*	DESERT SAND	DS*	MARINE GREEN	MR	RUSTIC COPPER	M2**	WEATHERED BRON	ZE WB
BRONZE	BZ	NX DUNE	CD	MONTANA SUEDE	MS	NX SAND STONE	SS	WHEAT	WT
BUCKSKIN	BU	EVERGREEN	EG*	MUSKET BROWN	MB	SANDTONE	ST	WICKER	WI*
CAMEO	CA	FROST	FR	NORWEGIAN WOOD	NW	SEA BLUE	S7	30 WHITE	WH*
CHARCOAL GREY	CG*	HARBOR GREY	HG*	PEBBLESTONE CLAY	PC*	NX SIERRA	SI	50 WHITE	50
CLASSIC CREAM	CC*	HARVEST BROWN	HV*	PEACH	PH	SPANISH GREEN	SP	80 WHITE	80

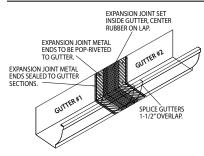


NORANDEX[®] Joints

LODI PLANT

Nom. Gauge/ Thickness Pieces/ Box **Expansion Joints** Part # Description Colors AEJ5ML Alum. 5" K Expansion Joint Mill 0.030 12 Alum. 6" K Expansion Joint AEJ6ML Mill 0.030 12



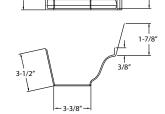


A 50' section of gutter can potentially expand almost 2/3 of an inch from winter to summer moving the fasteners back and forth until the gutter falls down. Expansion joints are a preventive measure for excessive movement in the gutter, and should be mounted in place every 50' of exceptionally long gutter runs.

Slip Joints	Part #	Description	Colors	Nom. Gauge/ Thickness	Pieces/ Box	
_	ASJC5	Alum. 5" K Slip Joint	RB, WH	0.019	Order by the pc.	

2-1/2"





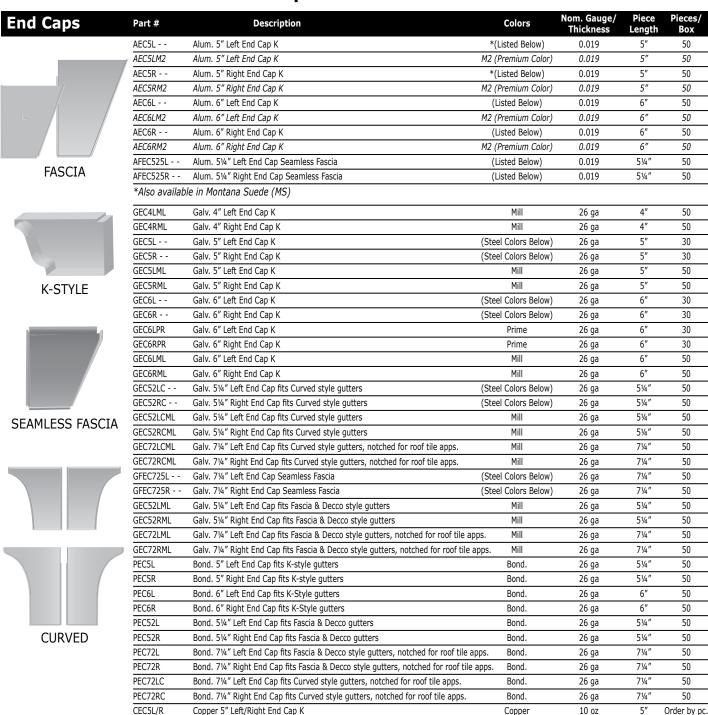
ALUMINUM Roofing Accessories Colors:

COLOR	CODE	COLOR	CODE
ROYAL BROWN	RB	WHITE	WH



NORANDEX[®] End Caps

LODI PLANT



Rainware & Accessories Colors:

CEC6L/R

COLOR	CODE	COLOR	CODE	COLOR	CODE	COLOR	CODE	COLOR	CODE
NX ALMOND	AD	COPPER PENNY	СР	HERITAGE CREAM	HC	REDWOOD	RW*	TAHOE BLUE	TA*
ALMOND	AL	COUNTRY BLUE	CU*	NX LINEN	LN	ROSEWOOD	RS	TERRA BRONZE	TB
BEAVER BROWN	BB*	DESERT MAUVE	DM	LINEN	LI	ROYAL BROWN	RB*	VICTORIAN GREY	VG*
BLACK	BK*	DESERT SAND	DS*	MARINE GREEN	MR	RUSTIC COPPER	M2**	WEATHERED BRON	ZE WB
BRONZE	BZ	NX DUNE	CD	MONTANA SUEDE	MS	NX SAND STONE	SS	WHEAT	WT
BUCKSKIN	BU	EVERGREEN	EG*	MUSKET BROWN	MB	SANDTONE	ST	WICKER	WI*
CAMEO	CA	FROST	FR	NORWEGIAN WOOD	NW	SEA BLUE	S7	30 WHITE	WH*
CHARCOAL GREY	CG*	HARBOR GREY	HG*	PEBBLESTONE CLAY	PC*	NX SIERRA	SI	50 WHITE	50
CLASSIC CREAM	CC*	HARVEST BROWN	HV*	PEACH	PH	SPANISH GREEN	SP	80 WHITE	80

*Available in STEEL (extended lead-time)

Copper 6" Left/Right End Cap K

Copper

10 oz

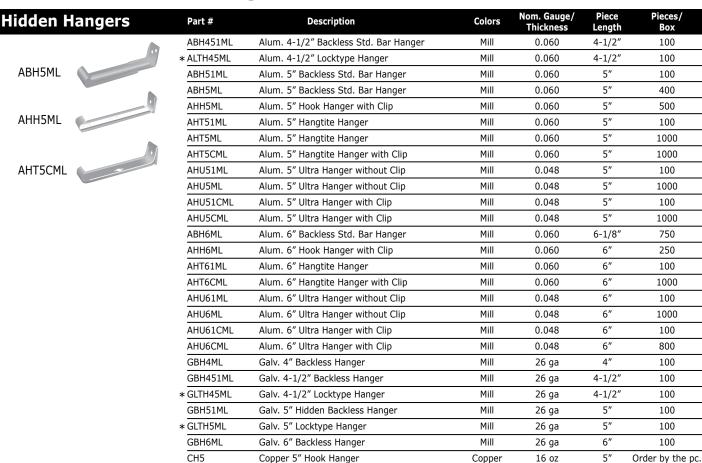
6"

Order by pc.

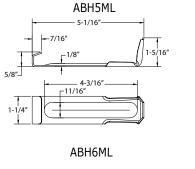


NORANDEX[®] Hangers

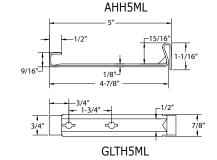
LODI PLANT



Copper 6" Hook Hanger *NOTE: Use Locktype hangers with wing-configured gutters.



CH6

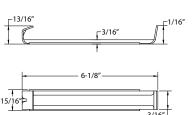


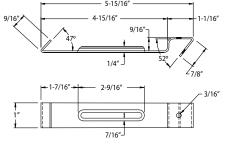
Copper

16 oz

5"

Order by the pc.






Hangers w/Screws Part#		Description	Colors	Nom. Gauge/ Thickness	Piece Length	Pieces/ Box
AHFS:		Alum. 5" Supreme Hanger w/Screw	Mill	0.060	5″	400
	AQSHH5ML Alum. 5" Qui		Mill	0.060	5″	500
	AQSHH6ML	Alum. 6" Quick Screw Hidden Hanger w/Screw	Mill	0.060	6"	300
	AHUTS5CML Alum. 5" Ultimate Hidden Hanger w/Screw & Clip		Mill	0.061	5″	400
	AHUTS6CML	Alum. 6" Ultimate Hidden Hanger w/Screw & Clip	Mill	0.061	6"	300



LODI PLANT

T-Wedge Hangers

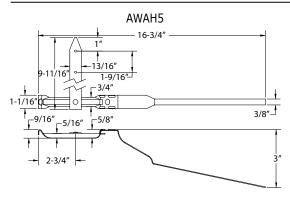


Part #	Description	Colors	Nom. Gauge/ Thickness	Pieces/ Bag	
ATW44ML	Alum. 5" T-Wedge 4400	Mill	0.070	50	
ATW45MML	Alum. 5"-6" T-Wedge 4500	Mill	0.070	50	
CW5	Copper 5" T-Wedge	Copper	16 oz	Order by the Pc.	
CW6	Copper 6" T-Wedge	Copper	16 oz	Order by the Pc.	

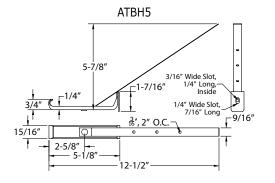
A T-Wedge can be adjusted to keep the gutter level at various fascia board angles.

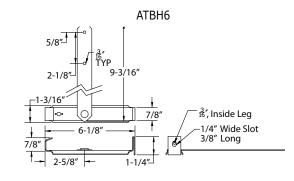
Gutter Wedges	Part #	Description	Colors	Nom. Gauge/ Thickness	Pieces/ Box	
GW5, GW6	GW5	Alum. 5" Gutter Wedge	RB, WH	0.027	100	
	GW6	Alum. 6" Gutter Wedge	RB, WH	0.027	50	

Wrap Around Hangers Part #	Description	Colors	Nom. Gauge/ Thickness	Piece Length	Pieces/ Box
AWAH5W	H Alum. 5" Wrap Around Hanger K	WH	0.060	16-3/4"	100



T-Bar Hangers	Part #	Description	Colors	Nom. Gauge/ Thickness	Piece Length	Pieces/ Box
	ATBH5ML	Alum. 5" T-Bar Strap Hanger	Mill	0.060	12-1/2"	100
	ATRU6\A/U	Alum 6" T Par Dainted Strap Hanger	\//L	0.060	6 1/0"	100





Hanger Straps	Part #	Description	Colors	Pieces/ Box	
	GHK4ML	Galv. 4" Hanger Strap Plain K	Mill	250	
	GHK5ML	Galv. 5" Hanger Strap Plain K	Mill	250	
	GHP5ML	Galv. 5-1/4" Hanger Strap Plain	Mill	250	
	GHK6ML	Galv. 6" Hanger Strap Plain K	Mill	250	
	GHP7ML	Galv. 7-1/4" Hanger Strap Plain	Mill	250	
	GHT7ML	Galv. 7-1/4" Hanger Strap Tile	Mill	250	

ALUMINUM Roofing Accessories Colors:

COLOR	CODE	COLOR	CODE
ROYAL BROWN	RB	WHITE	WH



NORANDEX[®] Rainware Accessories

LODI PLANT

Ring Shanks (Spikes)

Part #	Description	Colors	Piece Length	Pieces/ Box	
AS7WH	Alum. 7" Ring Shank	WH	7″	500	
AS8WH	Alum. 8" Ring Shank	WH	8″	500	
GS7WH	Galv. 7" Ring Shank	WH	7"	50	

Ferrules	Part #	Description	Colors	Piece Length	Pieces/ Box	
	AF5ML	Alum. 5" Ferrule	Mill	5″	500	
	AF6ML	Alum. 6" Ferrule	Mill	6"	500	
	GF5ML	Galv. 5" Ferrule	Mill	5″	500	
*	GF6ML	Galv. 6" Ferrule	Mill	6"	500	



NORANDEX® Round & Half Round Products

LODI PLANT



Part #	Description	Colors	Nom. Gauge/ Thickness	Piece Length	Pieces/ Box
AGUH610	Alum. 6" H/R Gutter Reverse Bead	(Listed Below)	0.027	10'	5
AGUH610M2	Alum. 6" H/R Gutter Reverse Bead	M2 (Premium Color)	0.027	10'	5
AGUH620	Alum. 6" Reverse Bead 20' Sections	(Listed Below)	0.027	20′	5
AGUH620M2	Alum. 6" Reverse Bead 20' Sections	M2 (Premium Color)	0.027	20′	5

Sold in 5-count cartons only.

LGUH610	Glum. 6" Half Round Gutter	MIII	26 ga	10'	5			
Sold in 5-count cartons only.								
PGHHW520	Bond 5" Half Pound Gutter	Rond	26 ga	20′	Order by the no			

PGUHW520	Bond. 5" Half Round Gutter	Bond.	26 ga	20′	Order by the pc.
PGUHW620	Bond. 6" Half Round Gutter	Bond.	26 ga	20′	Order by the pc.
PGUHW625	Bond. 6" Half Round Gutter	Bond.	26 ga	25′	Order by the pc.

Round Downspouts



Part #	Description	Colors	Nom. Gauge/ Thickness	Piece Length	Pieces/ Box
ADSR210	Alum. D/S 2" Round Pipe 10'	BU, MB, WH	0.019	10′	5
ADSR38	Alum. D/S 3" Round Pipe 8'	(Listed Below)	0.019	8′	5
ADSR310	Alum. D/S 3" Round Pipe 10'	(Listed Below)	0.019	10′	5
ADSR310M2	Alum. D/S 3" Round Pipe 10'	M2 (Premium Color)	0.019	10'	5
ADSR310ML	Alum. D/S 3" Round Pipe 10'	Mill	0.019	10′	5
ADSR410	Alum. D/S 4" Round Pipe 10'	(Listed Below)	0.019	10′	5
ADSR410M2	Alum. D/S 4" Round Pipe 10'	M2 (Premium Color)	0.019	10′	5
GDSRP262ML	Galv. D/S 2" Plain Round Pipe 10'	Mill	26 ga	10′	5
GDSRP263ML	Galv. D/S 3" Plain Round Pipe 10'	Mill	26 ga	10′	5
GDSRP264ML	Galv. D/S 4" Plain Round Pipe 10'	Mill	26 ga	10′	10
GDSRP265ML	Galv. D/S 5" Plain Round Pipe 10'	Mill	26 ga	10′	10
PDSRP262	Bond. D/S 2" Plain Round Pipe 10'	Bond.	26 ga	10'	10
PDSRP263	Bond. D/S 3" Plain Round Pipe 10'	Bond.	26 ga	10′	5
PDSRP264	Bond. D/S 4" Plain Round Pipe 10'	Bond.	26 ga	10′	10
PDSRP265	Bond. D/S 5" Plain Round Pipe 10'	Bond.	26 ga	10′	10

Rainware & Accessories Aluminum Colors

COLOR	CODE	COLOR	CODE	COLOR	CODE	COLOR	CODE	COLOR	CODE
ALMOND	AL	BUCKSKIN	BU	■ COPPER PENNY	CP	ROYAL BROWN	RB	VICTORIAN GREY	VG
BEAVER BROWN	BB	CAMEO	CA	HARBOR GREY	HG	★ ■ RUSTIC COPPER	M2	WICKER	WI
BLACK	BK	CHARCOAL GREY	CG	■ MUSKET BROWN	MB	SANDTONE	ST	■ 30 WHITE	WH
■ BRONZE	BZ	CLASSIC CREAM	CC	PEBBLESTONE CL	AY PC	TERRA BRONZE	TB	80 WHITE	80

[■] Stocked half-round colors. Balance of colors available with extended lead-time.

^{*}Rustic Copper is a PREMIUM color. NOTE: Rustic Copper (M2) accessories, including miters and end caps, may display paint finish variations due to the metallic painting process, which may affect matching components.



NORANDEX® Round & Half Round Products

LODI PLANT

Round Elbows



Part #	Description	Colors	Nom. Gauge/ Thickness	Pieces/ Box
AER345	Alum. 3" Round Elbow 45°	(Listed Below)	0.019	25
AER345M2	Alum. 3" Round Elbow 45°	M2 (Premium Color)	0.019	25
AER3	Alum. 3" Round Elbow 75°	(Listed Below)	0.019	25
AER3WBHV	Alum. 3" Round Elbow 75°	WB/HV	0.019	25
AER3M2	Alum. 3" Round Elbow 75°	M2 (Premium Color)	0.019	25
AER390	Alum. 3" Round Elbow 90°	(Listed Below)	0.019	25
AER4	Alum. 4" Round Elbow 75°	(Listed Below)	0.019	30
AER4M2	Alum. 4" Round Elbow 75°	M2 (Premium Color)	0.019	30
GER245ML	Galv. 2" Round Elbow 45°	Mill	26 ga	20
GER260ML	Galv. 2" Round Elbow 60°	Mill	26 ga	20
GER275ML	Galv. 2" Round Elbow 75°	Mill	26 ga	20
GER290ML	Galv. 2" Round Elbow 90°	Mill	26 ga	20
GER345ML	Galv. 3" Round Elbow 45°	Mill	26 ga	20
GER360ML	Galv. 3" Round Elbow 60°	Mill	26 ga	20
GER375ML	Galv. 3" Round Elbow 75°	Mill	26 ga	20
GER390ML	Galv. 3" Round Elbow 90°	Mill	26 ga	20
GER445ML	Galv. 4" Round Elbow 45°	Mill	26 ga	20
GER460ML	Galv. 4" Round Elbow 60°	Mill	26 ga	20
GER475ML	Galv. 4" Round Elbow 75°	Mill	26 ga	20
GER490ML	Galv. 4" Round Elbow 90°	Mill	26 ga	20
PER345	Bond. 3" Round Elbow 45°	Bond.	26 ga	20
PER375	Bond. 3" Round Elbow 75°	Bond.	26 ga	20
PER390	Bond. 3" Round Elbow 90°	Bond.	26 ga	20
CER3	Copper 3" Round Elbow 75°	Copper	10 oz	Order by the pc.

Round Offsets



Part #	Description	Colors	Nom. Gauge/ Thickness	Pieces/ Box
ABO11R3	Alum. (1pc.) 1" Offset 3" Round	(Listed Below)	0.019	20
ABO12R3	Alum. (1pc.) 2" Offset 3" Round	(Listed Below)	0.019	20
ABO12R3M2	Alum. (1pc.) 2" Offset 3" Round	M2 (Premium Color)	0.019	20
ABO13R3	Alum. (1pc.) 3" Offset 3" Round	(Listed Below)	0.019	20
ABO14R3	Alum. (1pc.) 4" Offset 3" Round	(Listed Below)	0.019	20
ABO15R3	Alum. (1pc.) 5" Offset 3" Round	(Listed Below)	0.019	20
ABO16R3	Alum. (1pc.) 6" Offset 3" Round	(Listed Below)	0.019	20
ABO12R4M2	Alum. (1pc.) 2" Offset 4" Round	M2 (Premium Color)	0.019	20
ABO14R4M2	Alum. (1pc.) 4" Offset 4" Round	M2 (Premium Color)	0.019	20

Rainware & Accessories Aluminum Colors

COLOR	CODE	COLOR	CODE	COLOR	CODE	COLOR	CODE	COLOR	CODE
ALMOND	AL	BUCKSKIN	BU	■ COPPER PENNY	СР	ROYAL BROWN	RB	VICTORIAN GREY	VG
BEAVER BROWN	BB	CAMEO	CA	HARBOR GREY	HG	★ ■ RUSTIC COPPER	M2	WICKER	WI
BLACK	BK	CHARCOAL GREY	CG	MUSKET BROWN	MB	SANDTONE	ST	■ 30 WHITE	WH
■ BRONZE	BZ	CLASSIC CREAM	CC	PEBBLESTONE CL	AY PC	TERRA BRONZE	TB	80 WHITE	80

Stocked half-round colors. Balance of colors available with extended lead-time.

^{*}Rustic Copper is a PREMIUM color. NOTE: Rustic Copper (M2) accessories, including miters and end caps, may display paint finish variations due to the metallic painting process, which may affect matching components.

Round Leader Heads	Part #	Description	Colors	Nom. Gauge/ Thickness	Pieces/ Box
	ALHR3	Alum. 3" Round Leader Head - 9 x 7 Opening	AL, BB, HG, HV, LI, TB, VG, WB, WH, WT	0.019	Order by the pc.
	GLHR3ML	Galv. 3" Round Leader Head - 9 x 7 Opening	Mill	26 ga	Order by the pc.

Round Leader Head Aluminum Colors

COLOR	CODE	COLOR	CODE	COLOR	CODE	COLOR	CODE	COLOR	CODE
ALMOND	AL	HARBOR GREY	HG	LINEN	LI	VICTORIAN GREY	VG	WHITE	WH
BEAVER BROWN	BB	HARVEST BROWN	HV	TERRA BRONZE	TB	WEATHERED BRON	ZE WB	WHEAT	WT



NORANDEX Round & Half Round Products LODI PLANT

D/S Bands/Straps	Part #	Description	Colors	Nom. Gauge/ Thickness	Pieces/ Box
	GDSPBR2ML	Galv. 2" Round D/S Strap	Mill	26 ga	100
	GDSPBR3ML	Galv. 3" Round D/S Strap	Mill	26 ga	100
	GDSPBR4ML	Galv. 4" Round D/S Strap	Mill	26 ga	100
	GDSPBR5ML	Galv. 5" Round D/S Strap	Mill	26 ga	100

Round & H/R Outlets	Part #	Description	Colors	Pieces/ Box	
Half Round Outlet	AOROH63ML	Alum 3" Half Round Drop Outlet	*	50	
	GORO2ML	Galv. 2" Round Drop Outlet	Mill	25	
Outlet	GORO3ML	Galv. 3" Round Drop Outlet	Mill	50	
	GOROH3ML	Galv. 3" Half Round Outlet	Mill	50	
	GOROH64	Galv. 4" Round x 6" Half Round Outlet	Mill	50	
Round	GORO25ML	Galv. 2 x 5 Round Drop Outlet	Mill	100	
Outlet	*NOTE: Alum	inum outlets made with mill or nainted finish	ner manufacturer's	discretion	

Round &	H/R Outlets	Part #	Description	Colors	Pieces/ Box	
Half		AOROH63ML	Alum 3" Half Round Drop Outlet	*	50	
Round Outlet		GORO2ML	Galv. 2" Round Drop Outlet	Mill	25	
Outlet		GORO3ML	Galv. 3" Round Drop Outlet	Mill	50	
		GOROH3ML	Galv. 3" Half Round Outlet	Mill	50	
		GOROH64	Galv. 4" Round x 6" Half Round Outlet	Mill	50	
Round		GORO25ML	Galv. 2 x 5 Round Drop Outlet	Mill	100	
Outlet		*NOTE: Alum	inum outlets made with mill or painted finish	per manufacturer's	discretion.	

Half Round Miters	Part #	Description	Colors	Nom. Gauge/ Thickness	Pieces/ Box
	ABYH6I	Alum. 6" H/R Inside Bay Miter 45°	(Listed Below)	0.027	20
	ABYH6IM2	Alum. 6" H/R Inside Bay Miter 45°	M2 (Premium Color)	0.027	20
	ABYH6O	Alum. 6" H/R Outside Bay Miter 45°	(Listed Below)	0.027	20
	ABYH6OM2	Alum. 6" H/R Outside Bay Miter 45°	M2 (Premium Color)	0.027	20
	ASMH6I	Alum. 6" H/R Inside Strip Miter 90°	(Listed Below)	0.027	20
	ASMH6IM2	Alum. 6" H/R Inside Strip Miter 90°	M2 (Premium Color)	0.027	20
	ASMH60	Alum. 6" H/R Outside Strip Miter 90°	(Listed Below)	0.027	20
	ASMH6OM2	Alum. 6" H/R Outside Strip Miter 90°	M2 (Premium Color)	0.027	20
	GBMH6IML	Galv. 6" H/R Inside Box Miter	Mill	26 ga	20
	GBMH60ML	Galv. 6" H/R Outside Box Miter	Mill	26 ga	20
	LSMH6I	Glum. 6" H/R Inside Strip Miter	Mill	26 ga	20
	LSMH60	Glum. 6" H/R Outside Strip Miter	Mill	26 ga	20

Half Round End Caps	Part #	Description	Colors	Nom. Gauge/ Thickness	Pieces/ Box
	AECH6	Alum. 6" Half Round Universal End Cap	*(Listed Below)	0.019	20
	AECH6M2	Alum. 6" Half Round Universal End Cap	M2 (Premium Color)	0.019	20
	GECH5ML	Galv. 5" Half Round Universal End Cap	Mill	26 ga	50
	GECH6ML	Galv. 6" Half Round Universal End Cap	Mill	26 ga	50
	LECH6	Glum. 6" Half Round Universal End Cap	Mill	26 ga	20
	*Also availab	ble in HV/WB or WB/HV (Harvest Brown & W	(eathered Bronze)		

Rainware & Accessories Aluminum Colors

COLOR	CODE	COLOR	CODE	COLOR	CODE	COLOR	CODE	COLOR	CODE
ALMOND	AL	BUCKSKIN	BU	■ COPPER PENNY	CP	ROYAL BROWN	RB	VICTORIAN GREY	VG
BEAVER BROWN	BB	CAMEO	CA	HARBOR GREY	HG	★ ■ RUSTIC COPPER	M2	WICKER	WI
BLACK	BK	CHARCOAL GREY	CG	■ MUSKET BROWN	MB	SANDTONE	ST	■ 30 WHITE	WH
■ BRONZE	BZ	CLASSIC CREAM	CC	PEBBLESTONE CL	AY PC	TERRA BRONZE	TB	80 WHITE	80

[■] Stocked half-round colors. Balance of colors available with extended lead-time.

^{*}Rustic Copper is a PREMIUM color. NOTE: Rustic Copper (M2) accessories, including miters and end caps, may display paint finish variations due to the metallic painting process, which may affect matching components.



NORANDEX® Round & Half Round Products

LODI PLANT



Part #	Description	Colors	Nom. Gauge/ Thickness	Pieces/ Box
ACC10H6	Alum. 6" H/R Combo Cir/Shk w/Clip Hanger	BZ, MB, WH, 80	0.019	50
ACC10H6ML	Alum. 6" H/R Combo Cir/Shk w/Clip Hanger	Mill	0.019	50
AHRFH6	Alum. 6" H/R Fascia Hanger	BZ, MB, WH	N/A	25
AHRFH6M2	Alum. 6" H/R Fascia Hanger	M2 (Premium Color)	N/A	25
CCC10H6	Copper 6" H/R Combo Cir/Shk w/Clip Hange	r Copper	16 oz	Order by the pc.
CHRFH6	Copper 6" H/R Fascia Hanger	Copper	16 oz	20

H/R Hidden Hangers	Part #	Description	Colors	Pieces/ Box	
AHHSHR6ML	* AHHHR6ML	Alum. 6" Half Round Hook Hanger	Mill	100	
	* AHHSHR6ML	Alum. 6" Half Round Hanger w/Screw	Mill	100	
•	GHHR6ML	Galv. 6" Half Round Hanger	Mill	Order by the pc.	
GHHR6ML	SHHHR6ML	Stainless Steel 6" HR Hook Hanger	Mill	100	
	*Only for reve	erse bead half round gutters			

Rainware & Accessories Aluminum Colors

COLOR	CODE	COLOR	CODE	COLOR	CODE	COLOR	CODE	COLOR	CODE
■ BRONZE	BZ	■ MUSKET BROWN	MB	★ ■ RUSTIC COPPER	M2	■ 30 WHITE	WH	80 WHITE	80

[■] Stocked half-round colors. Balance of colors available with extended lead-time.

^{*}Rustic Copper is a PREMIUM color. NOTE: Rustic Copper (M2) accessories, including miters and end caps, may display paint finish variations due to the metallic painting process, which may affect matching components.



NORANDEX Copper Products

LODI PLANT

Copper Products



Copper Half Round Gutter



Copper Round Downspout



Copper Round Elbow



Half Round End Cap

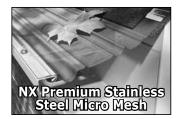
<u> </u>			
Part #	Description	Nom. Gaug	e Pieces/ Box
CSC21178	Copper 11-7/8" Coil	16 oz	Order by the lb.
CSC215	Copper 15" Coil	16 oz	Order by the lb.
CGUH520	Copper 5" x 20' Half Round Gutter	16 oz	5
CGUH620	Copper 6" x 20' Half Round Gutter	16 oz	
CDS2310	Copper 2 x 3 Corrugated Downspout 10'	10 oz	Order by the pc.
CDS3410	Copper 3 x 4 Corrugated Downspout 10'	10 oz	Order by the pc.
CDSR310	Copper 3" x 10' Smooth Round Downspout	10 oz	Order by the pc.
CDSR410	Copper 4" x 10' Smooth Round Downspout	10 oz	Order by the pc.
CAE23	Copper 2 x 3 A Corrugated Elbow	10 oz	Order by the pc.
CBE23	Copper 2 x 3 B Corrugated Elbow	10 oz	Order by the pc.
CAE34	Copper 3 x 4 A Corrugated Elbow	10 oz	Order by the pc.
CBE34	Copper 3 x 4 B Corrugated Elbow	10 oz	Order by the pc.
CER3	Copper 3" x 10' Smooth Round Elbow 75°	10 oz	Order by the pc.
CER4	Copper 4" x 10' Smooth Round Elbow 75°	10 oz	Order by the pc.
CER330	Copper 3" Round Elbow 30°	10 oz	Order by the pc.
CER430	Copper 4" Round Elbow 30°	10 oz	Order by the pc.
CBO1223A	Copper 2 x 3 - 2" A Offset	10 oz	Order by the pc.
CBO1323A	Copper 2 x 3 - 3" A Offset	10 oz	Order by the pc.
CBO1423A	Copper 2 x 3 - 4" A Offset	10 oz	Order by the pc.
CBO1134A	Copper 3 x 4 - 1" A Offset	10 oz	Order by the pc.
CBO1234A	Copper 3 x 4 - 2" A Offset	10 oz	Order by the pc.
CBO1334A	Copper 3 x 4 - 3" A Offset	10 oz	Order by the pc.
CBO1434A	Copper 3 x 4 - 4" A Offset	10 oz	Order by the pc.
CBO1634A	Copper 3 x 4 - 6" A Offset	10 oz	Order by the pc.
CCH3	Copper 3" Conductor Head	16 oz	Order by the pc.
CORE23	Copper 2 x 3 Rectangle Outlet	16 oz	Order by the pc.
CORE34	Copper 3 x 4 Rectangle Outlet	16 oz	Order by the pc.
COROH63	Copper 3" Round x 6" Half Round Outlet	10 oz	Order by the pc.
COROH64	Copper 4" Round x 6" Half Round Outlet	10 oz	Order by the pc.
CDSCP23	Copper 2 x 3 Downspout Clip	16 oz	Order by the pc.
CDSPB34	Copper 3 x 4 Leader Strap (DS Band)	16 oz	Order by the pc.
CBM5I	Copper 5" Inside Box Miter	16 oz	Order by the pc.
CBM50	Copper 5" Outside Box Miter	16 oz	Order by the pc.
CBM6I	Copper 6" Inside Box Miter	16 oz	Order by the pc.
CBM60	Copper 6" Outside Box Miter	16 oz	Order by the pc.
CBY5I	Copper 5" Inside Bay Miter	16 oz	Order by the pc.
CBY50	Copper 5" Outside Bay Miter	16 oz	Order by the pc.
CBY6I	Copper 6" Inside Bay Miter	16 oz	Order by the pc.
CBY6O	Copper 6" Outside Bay Miter	16 oz	Order by the pc.
CSM5I	Copper 5" Inside Strip Miter	16 oz	Order by the pc.
CSM50	Copper 5" Outside Strip Miter	16 oz	Order by the pc.
CSM6I	Copper 6" Inside Strip Miter	16 oz	Order by the pc.
CSM60	Copper 6" Outside Strip Miter	16 oz	Order by the pc.
CSMH6I	Copper 6" Inside Half Round Strip Miter	16 oz	Order by the pc.
CSMH60	Copper 6" Outside Half Round Strip Miter	16 oz	Order by the pc.
CEC5L	Copper 5" Left End Cap	10 oz	Order by the pc.
CEC5R	Copper 5" Right End Cap	10 oz	Order by the pc.
CEC6L	Copper 6" Left End Cap	10 oz	Order by the pc.
CEC6R	Copper 6" Right End Cap	10 oz	Order by the pc.
CECH6	Copper 6" Half Round Universal End Cap	26 ga	Order by the pc.
CH5	Copper 5" Hook Hanger	16 oz	Order by the pc.
CH6	Copper 6" Hook Hanger	16 oz	Order by the pc.
CW5	Copper 5" Wedge	16 oz	Order by the pc.
CW6	Copper 6" Wedge	16 oz	Order by the pc.
CCC10H6	Copper 6" Half Round Combo Cir/Shk w/Clip Hanger	16 oz	Order by the pc.
CHRFH6	Copper 6" Half Round Fascia Hanger	16 oz	20
			NODANDEVIM DRODUCT CATALOC



NORANDEX Drain Guard & Gutter Protection LODI PLANT

Drain Guard	Part #	Description	Colors	Pieces/ Box	Pieces/ Pallet	
	Drain G Rectangula	uard r style, wall-mount with rem	ovable basket.			
	ALDG23	Alum. 2 x 3 Drain Guard	WH, BR	25	375	
	ALDG34WH	Alum. 3 x 4 Drain Guard	WH	25	375	
The Samuel						


Screen Systems	Part #	Description	Color	Nom. Gauge/ Thickness	Piece Length	Pieces/ Box	Feet/ Box



NEW NX Premium Stainless Steel Micro Mesh

The ultimate in gutter protection! This tightly woven, heavy gauge stainless steel micro mesh gutter guard, with its corrosion-resistant properties, is a significant debris deterent. It installs easily under the shingles and fastens to the front gutter hem with provided screws, while self-adjusting to various roof pitches.

ALGP5SPML	Aluminum 5" Premium SS Micro Mesh	Mill	14 ga	4′	25	100′
ALGP6SPML	Aluminum 6" Premium SS Micro Mesh	Mill	14 ga	4′	25	100′



NX Drop-In

The front attachment provides a firm hold to the front of the gutter and has a wide mounting flange for a permanent install. The mill finish aluminum screen is micro crimped for enhanced durability.

ALGP5DIML	Aluminum 5" Drop-In	Mill	0.025	4′	50	200′
ALGP6DIML	Aluminum 6" Drop-In	Mill	0.025	4′	50	200′



NX Lock Small Hole

The small hole screen system installs quickly without disturbing the shingles with its front and back snap lock system.

GGP5LSHBK	Galvanized 5" Lock Small Hole	BK	28 ga	4′	25	100′
GGP6LSHBK	Galvanized 6" Lock Small Hole	BK	28 ga	4′	25	100′
GGP7LSHBK	Galvanized 7" Lock Small Hole	BK	28 ga	4′	25	100′



NX Lock Regular Hole

The regular hole screen system installs quickly without disturbing the shingles with its front and back snap lock system.

GGP5LRHBK	Galvanized 5" Lock Regular Hole	BK	28 ga	4′	25	100′
GGP6LRHBK	Galvanized 6" Lock Regular Hole	BK	28 ga	4′	25	100′



NX Step Down

The small hole screen incorporates a raised snap-in system in the back of the gutter to seal off the void between the shingles and the screen. Step Down installs quickly without the use of screws or disturbing the shingles.

GGP5SDBK	Galvanized 5" Step Down	BK	28 ga	4′	25	100′
GGP6SDBK	Galvanized 6" Step Down	BK	28 ga	4′	25	100′

Gutter Screen System Color:

COLOR	CODE	COLOR	CODE
BLACK	BK	MILL	ML



NORANDEX Gutter Protection

Part #

LODI PLANT

Screen Systems (cont.)

Description

Nom. Gauge/ Thickness Piece Length Pieces/

Feet/



NX Premium Lock

The tiny holes keeps out small debris, while allowing water to flow through the screen. Two stiffening beads run down the center of the screen for added strength. Installation is quick and easy without disturbing the shingles. The screen locks into place with a raised back and front-tiered mounting system.

Color

ALGP5PLBK	Aluminum 5" Premium Lock (screen tiny holes)	BK	0.032	4′	25	100′
ALGP6PLBK	Aluminum 6" Premium Lock (screen tiny holes)	BK	0.032	4′	25	100′



NX Deluxe Half Round

Spring tension design holds this gutter screen in place. Snaps in and out of half round gutters for easy cleaning. 28 gauge steel stands tough under a full load of wet leaves without collapsing. Installs with a slope toward the front to help debris slide off.

	GLGEZ6DH	Galvanized 6.5" Deluxe Half Round	BK	28 ga	4′	25	100′
--	----------	-----------------------------------	----	-------	----	----	------

	_	_		
•	Aufar	ated	O D	ome
-				/ • I • • I = I

Part #

Description

Colors

Nom. Gauge/ Thickness Piece Pieces/ Length Box Feet/



NX Smooth Flow

The perforated cover installs easily without disturbing the shingles. Product is factory notched for easy overlapping. Dual center ribbed bends provide extra rigidity against expansion and contraction. Six 50-count bags of #6 hex head 3/8 stainless steel painted screws are included.

ALGP5SF Alum. 5" Smooth Flow	BK, WH, ML	.019	6′	40	240′
ALGP6SF Alum. 6" Smooth Flow	BK, WH, ML	.019	6′	40	240′



NX Master Flow

The snap in perforated panels are installed without disturbing the shingles and without the use of screws. The patented curved back portion keeps the contoured front mounting system in place, provides a gentle transition of rainwater on to the panel, blocks debris from depositing in the back of the gutter, and is not obstructed by screw hangers.

ALGP5MFBK	Alum. 5" Master Flow	BK	.019	4′	25	100′
ALGP6MFBK	Alum. 6" Master Flow	BK	.019	4′	25	100′



NX Snap-In Dome Cover

This unique solid dome cover is designed for maximum debris load and is one of the easiest dome cover systems to install. The dome cover snaps in without the use of brackets or screws and doesn't disturb the shingles. Snap-In Dome is available in several colors to enhance the curb appeal of your home by blending in with the roof line.

ALGP5SD Alum. 5" Snap-In Dome	BK, RB, TB, WH	.028	4′	14	56′
ALGP6SD Alum. 6" Snap-In Dome	BK, RB, TB, WH	.028	4′	14	56′

Gutter Protection Colors:

COLOR	CODE	COLOR	CODE	COLOR	CODE	COLOR	CODE	COLOR	CODE
BLACK	BK	ROYAL BROWN	RB	TERRA BRONZE	ТВ	WHITE		MILL	ML



Gutter Protection

LODI PLANT

Gutter Protection	Part #	Description	Colors	Nom. Gauge/ Thickness	Piece Length	Pieces/ Box
	Gutter F	Protection				
	ALGLFH55	Alum. 5"/6" Perforated High-Flow Gutter Cover with Screws 4'	BK, DB, WH	0.024	4′	25
	ALGLFS5	Alumi. 5"/6" Standard Solid Gutter Cover with Screws 4'	BK, DB, WH	0.024	4′	25
	ALGRX5	Alum. 5" Drop-In Cover 6'	DB, WH	0.019	6′	50
	ALGRX6	Alum. 6" Drop-In Cover 6'	DB, WH	0.019	6′	50
	ALGP5CS	Aluminum 5" Clean Sweep 7-1/2'	BK, WH	0.019	7-1/2′	40
	ALGP6CS	Aluminum 6" Clean Sweep 7-1/2'	BK. WH	0.019	7-1/2′	40



ALGLFH55 Perforated High-Flow



ALGLFS5 Solid




ALGRX5 Drop-In



ALGP5CSWH Clean Sweep

Gutter Protection Accessories

ALGLFM5	Alum. Miters (set - 1 Left & 1 Right)	BK, DB, WH	0.024		10
ALGLFE5R	Alum. End Caps (Right)	BK, DB, WH	0.024	5″	25
ALGLFE5L	Alum. End Caps (Left)	BK, DB, WH	0.024	5″	25



ALGLFM5 Miters



ALGLFE5 R/L End Caps

Gutter Protection Colors:

COLOR	CODE	COLOR	CODE	COLOR	CODE
BLACK	BK	DARK BRONZE	DB	30 WHITE	WH

Trim Coil Offering

LODI PLANT

Trim Coil	Description	Piece Length	Pieces/ Box	Boxes/ Pallet	Pieces/ Pallet	Rolls/ Truck	
	.019 Aluminum Trim Coil	50′	1	48	48	1248	

Unless otherwise stated, all Smooth and Wood Grain trim coil is white (W1) on the opposite side.

NODANDEVIM	Smooth	Woodgrain	PVC	Rainware
NORANDEX™	ATCS24	ATCW24	ATCP24	Comparable
Acadia Green	G19	G19	N/A	N/A
Almond	D49	D49	D49	AD
Beige	D52	D52	D52	N/A
Beaver Brown (19" only)	ATCS19B5	ATCW19B5	N/A	BB
Bronze	B13	B13	B13	BZ
Cactus	G16	G16	G16	N/A
Carbon	A29	A29	A29	N/A
Champagne	D53	D53	D53	CH
Cobblestone Clay	D56	D56	D56	N/A
Cream	D22	D22	D22	CC
Deep Water	L10	L10	L10	N/A
Dove Gray	A26	A26	A26	N/A
Dune	D54	D54	D54	CD
♦ Evergreen	G15	G15	G15	N/A
Fern	A24	A24	A24	N/A
Firebrick	R6	R6	R6	N/A
Geneva Blue	L9	L9	L9	N/A
Granite	A19	A19	A19	GG
Graphite	A25	A25	N/A	N/A
Ivy Green	G13	G13	G13	N/A
Jamestown Blue	L2	L2	L2	N/A
Khaki	D59	D59	N/A	N/A
Linen	W10	W10	W10	LN
Maverick Brown	B20	B20	N/A	N/A
Mocha	D58	D58	D58	N/A
Musket Brown	B1	B1	B1	MB
Myrtle	G17	G17	G17	N/A
Norwegian Wood	D26	D26	N/A	NW
Olive	G14	G14	G14	N/A
Royal Brown	B6	B6	B6	RB
Russet	B18	B18	B18	RT
Rustic Cedar	D65	D65	N/A	N/A
Sand	D51	D51	D51	SD
Sand Stone	D46	D46	D46	SS
Seaport	A22	A22	A22	N/A
Sierra	D47	D47	D47	SI
Silver	A3	А3	А3	SG
Smoke	A21	A21	A21	N/A
Steel Blue	L8	L8	L8	N/A
Tan	D48	D48	D48	TN
Tumbleweed Tan	D55	D55	D55	N/A
Wedgewood Blue	L7	L7	L7	N/A
Wheat	D50	D50	D50	N/A
White	W1	W1	W1	WH
Yellow	Y4	Y4	N/A	N/A
L				

, ,	♦ G15	"U"	Use	ир	until	gone
-----	--------------	-----	-----	----	-------	------

TEXTURED	Textured ATCT24	NOTE: Textured Trim Coil is painted white on reverse side.
Clay	D39	
Tan	D38	
White	W4	

MASTIC	Smooth ATCS24	Woodgrain ATCW24	PVC ATCP24	Rainware Comparable
Almond	D14	D14	D14	AL
Autumn Harvest	B11	B11	N/A	N/A
Black	A17	A17	N/A	BK
Brookstone	D21	D21	D21	BS
Buckskin	D27	D27	N/A	BU
Cameo	W2	W2	W2	CA
Charcoal Grey	A8	A8	N/A	CG
Classic Cream	D22	D22	D22	CC
Corn Silk	D24	D24	N/A	N/A
Country Blue	L3	L3	N/A	CU
Dark Bronze	B13	B13	B13	BZ
Deep Granite	A9	A9	N/A	N/A
Desert Sand	D34	D34	D34	DS
English Wedgewood	A11	A11	N/A	N/A
Everest	A15	A15	N/A	EV
Evergreen	G6	G6	G6	EG
Harbor Grey	A2	A2	A2	HG
Lakeshore Fern	G2	G2	N/A	N/A
Linen	D4	D4	D4	LI
Misty Shadow	A10	A10	N/A	N/A
Montana Suede	D44	D44	D44	MS
Musket Brown	B1	B1	B1	MB
Natural Slate (Solar Def.	.) A23	A23	N/A	N/A
Newport Bay (Solar Def	.) L2	L2	L2	N/A
Pebblestone Clay	D5	D5	D5	PC
Portsmouth Blue	L6	L6	N/A	N/A
Quiet Willow	G12	G12	N/A	N/A
Redwood	R3	R3	N/A	RW
Royal Brown	В6	В6	В6	RB
Rugged Canyon	В9	B9	N/A	N/A
Russet Red	R4	R4	N/A	N/A
Sage	D25	D25	D25	SA
Sandtone	D6	D6	D6	ST
Scottish Thistle	G9	G9	G9	N/A
Silver Grey	А3	A3	A3	SG
Terra Bronze	B12	B12	B12	TB
Victorian Grey	A5	A5	A5	VG
Village Green	G11	G11	N/A	VI
Vineyard Grove	G7	G7	N/A	N/A
Vintage Brick	R1	R1	R1	N/A
White	W1	W1	W1	WH
Wicker	D8	D8	D8	WI
Woodland Retreat (Sol. De	ef.) A29	A29	A29	N/A

JAMES HARDIE	Smooth ATCS24	Woodgrain ATCW24	PVC ATCP24
Arctic White / Woodstock Brown	C2	C2	N/A
Chestnut Brown / Evening Blue	C8	C8	N/A
Heathered Moss / Boothbay Blue	C9	C9	N/A
Iron Gray / Countrylane Red	C7	C7	N/A
Mountain Sage / Light Mist	C10	C10	N/A
Sand Stone Beige (PVC only)	N/A	N/A	D15

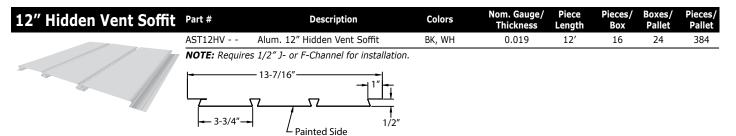
PROUDLY FINISHED WITH

SHERWIN-WILLIAMS.
Coil Coatings




NORANDEX[®] Soffit, F-Channel, & J-Channel

LODI PLANT



F-Channel	Part #	Description	Colors	Nom. Gauge/ Thickness	Piece Length	Pieces/ Box	Boxes/ Pallet	Pieces/ Pallet
	AF12	Alum. 1/2" F-Channel	BK, WH	0.019	12′	25	24	600
	1-7/16"	AF12 -1"- 1-1/8" -1"- 1-1/8"						



ALUMINUM Roofing Accessories Colors:

11201 1211 011 1100 mily 710000001100 0010101					
COLOR	CODE	COLOR	CODE		
BLACK	BK	WHITE	WH		

LODI PLANT



ALUMINUM RAINWARE, SIDING ACCESSORIES, SOFFIT, FASCIA & TRIM COIL



Buy Norandex[™] products with confidence knowing that:

- Norandex[™] aluminum products carry a limited lifetime warranty.
- Material and Labor is covered.
- Transferrable at no charge.
- Doesn't require registration.

Norandex[™] manufactures Aluminum Soffit, Aluminum Siding & Soffit Accessories, Aluminum Trim Coil, Aluminum Fascia (the "Products"), Aluminum Gutter Coil, and Rainware Accessories in accordance with high standards and tight quality controls. The Products will not rust, burn or support combustion, or split or crack due to cold weather because they are made of aluminum.

WHAT DOES THIS WARRANTY COVER?

Norandex $^{\rm TM}$ warrants to you, the owner of the property at the time the Products were installed, that the Products are free from defects in material and workmanship in the course of manufacture, and that the finish on the Products will not chip, peel, flake or blister under conditions of ordinary wear, if installed according to local building codes and industry specifications. This Warranty is limited to the terms and conditions, exclusions and limitations, requirements and legal rights stated in this

HOW LONG DOES THE COVERAGE LAST?

If you are an individual, this Limited Lifetime Warranty lasts for the life of the property on which the Products were originally applied ("Property") for as long as you own the Property. If you are not an individual (e.g., you are a corporation, condominium, cooperative housing arrangement, unincorporated association, school, church, government or public entity, etc.), the warranty period will be 50 years from the date of original installation of the Products on the Property, prorated as outlined in the Warranty Coverage Schedule contained within. This Limited Lifetime Warranty may be transferred with the Property. However, upon the transfer, the warranty period will be no more than $50\ \text{years}$ from the date of original installation of the Products on the Property, prorated in accordance with the Warranty Coverage Schedule contained within.

WHAT WILL WE DO?

You must notify us in accordance with the notice requirements outlined below, and we must validate the complaint. In the event the manufacturer is denied access for an inspection, this warranty is null and void. Upon the notification and validation, we will undertake the following:

We will repair, replace or refund the purchase and installation price of the defective portion of our product that blisters, checks, crazes, flakes, peels or weathers unevenly due to a defect in our manufacturing process. Our obligations under this warranty will in no event exceed the purchase price of the originally installed Products found to be warrantable and the cost of the labor involved in the original installation of such defective Products. Any additional costs and expenses beyond these amounts are your responsibility. Norandex™ will not pay or be responsible for any costs associated with or related to anything else affixed to the material or building's roof, including but not limited to solar panels, television antennas, moisture sensors, etc.

In the event of repair, replacement or refinishing under this Warranty, the Warranty applicable to the replacement material or to the repaired or refinished Products will extend only for the time remaining under the

If we elect to repair or replace Product under this warranty, we will also cover the reasonable labor costs for the applicable area, as determined

WHAT DOESN'T THIS WARRANTY COVER?

This Warranty does not cover damage of any kind resulting from:

- buckling or rippling of gutters and fascia;
- product that is stored in situations where standing water is covering the surface for prolonged period of time;
- faulty or improper contractor fabrication or installation, including "oil canning" waving, buckling, or other distortions;
- installation of our Product in direct contact with dissimilar materials as discussed in the final section of this warranty;
 • cracking or crazing of the Product's paint surface due to field forming of
- Products in cold temperatures; or
- changes in surface color resulting from chalking, fading, soiling or staining. Exposure to the elements may cause these changes over time; the degree to which weathering occurs will vary depending on air quality,

the building's location and other local conditions over which we have no control:

- accidental damage;
- settlement;
- structural shrinkage or distortion of the property structure;
- lightning, hurricane, tornado, windstorm, earthquake, volcanoes, hail,
- or other acts of God;
 harmful chemicals (including harmful cleaning compounds and pesticides);
- fumes, volcanic smog, or vapors; Warranty does not cover material within 30 miles of volcano.
- surface deterioration due to air pollution or seacoast environment (no coverage if product installation is within 1500 feet of seacoast);
- misuse or abuse;
- vandalism:
- airborne stains, mold and mildew accumulation;
- tiger striping or atmospheric dirt accumulation is a naturally occurring phenomenon that is not covered under the finish warranty;
- your failure (or the failure of subsequent Property owners) to provide reasonable and necessary maintenance of the Products (see "Care and Maintenance Instructions");
- impact of foreign objects;
- warping or distortion due to exposure to excessive heat sources (e.g., barbecue grills) or exposure to unusual or excessive reflective heat sources (e.g., window reflection);
- products that have been painted or whose surface has been altered in any way will void the paint finish warranty;
 • any other causes beyond our reasonable control; or
- · corrosion caused by contact with dissimilar materials, treated lumber, or direct salt spray.

OTHER LIMITATIONS

- This Warranty covers only genuine Norandex™, Aluminum Soffit, Aluminum Siding & Soffit Accessories, select Aluminum Trim Coil, Aluminum Fascia, and Aluminum Gutter Coil & Rainware Accessories. It is your responsibility to verify that the soffit, fascia, and accessories installed are our Products. For Trim Coil, we require written proof it is Norandex™ product. Our products are warranted in the continental United States, Hawaii, and Alaska.
- 2. Products that are designed and intended for rainware and trim applications should not be used as roofing material or metal dome gutter
- 3. Due to normal weathering, replacement Products may differ in gloss and color from Products originally installed on the Property.
- 4. We reserve the right to discontinue or change any design or color of any of our products at any time and without notice or liability. If, for any reason, Products of the type originally installed are no longer available from us at the time you make a warranty claim, we may substitute another product determined by us to be of comparable quality and price.

 5. There are no warranties on these Products other than as set forth in this Warranty. We are not liable to you for a breach of any other written or oral express warranties, such as those, if any, given to you by dealers,
- contractors, applicators, or distributors of the Products.

 6. WE EXCLUDE AND ARE NOT RESPONSIBLE FOR ANY CONSEQUENTIAL OR INCIDENTAL DAMAGES ARISING OUT OF ANY BREACH OF THIS EXPRESSED WARRANTY, OR ANY OTHER ORAL, WRITTEN OR IMPLIED WARRANTY THAT MAY APPLY TO YOUR PURCHASE, AS IT RELATES TO OUR PRODUCTS.

THIS IS YOUR EXCLUSIVE WARRANTY AND IS IN LIEU OF ALL OTHER WARRANTIES, EXPRESSED OR IMPLIED, INCLUDING BUT NOT LIMITED TO IMPLIED WARRANTIES OF MERCHANTABILITY AND FITNESS FOR A PARTICULAR PURPOSE.

7. This Warranty gives you specific legal rights. You may also have other rights which vary from state to state. SOME STATES DO NOT ALLOW THE EXCLUSION OR LIMITATION OF INCIDENTAL OR CONSEQUENTIAL DAMAGES, SO THE ABOVE LIMITATION OR EXCLUSION MAY NOT APPLY TO YOU.



STEEL RAINWARE AND ACCESSORIES



Buy Norandex™ products with confidence knowing that:

- Norandex[™] steel rainware products carry a limited lifetime warranty.
- Material and Labor is covered.
- Doesn't require registration.

Norandex $^{\text{TM}}$ manufactures Steel Rainware & Accessories including Gutter Coil in accordance with high standards and tight quality controls. The Products will not burn or support combustion, or split or crack due to cold weather because they are made of steel.

WHAT DOES THIS WARRANTY COVER?

Norandex™ warrants to you, the owner of the property at the time the Products were installed, that the Products are free from defects in material and workmanship in the course of manufacture, and that the finish on the Products will not chip, peel, flake or blister under conditions of ordinary wear, if installed according to local building codes and industry specifications. This warranty excludes any areas of the material that are within ¾″ of any edge that has been cut subsequent to the application of the paint to the substrate. This Warranty is limited to the terms and conditions, exclusions and limitations, requirements and legal rights stated in this Warranty.

HOW LONG DOES THE COVERAGE LAST?

If you are an individual, this Limited Lifetime Warranty lasts for the life of the property on which the Products were originally applied ("Property") for as long as you own the Property. If you are not an individual (e.g., you are a corporation, condominium, cooperative housing arrangement, unincorporated association, school, church, government or public entity, etc.), the warranty period will be 50 years from the date of original installation of the Products on the Property, prorated as outlined in the Warranty Coverage Schedule contained within. This Limited Lifetime Warranty is limited to the original owner. Coverage will be 100% for ten years after the installation and prorated after that period. See Warranty Coverage Schedule section for details of prorated coverage.

WHAT WILL WE DO?

You must notify us in accordance with the notice requirements outlined below, and we must validate the complaint. In the event the manufacturer is denied access for an inspection, this warranty is null and void. Upon the notification and validation, we will undertake the following:

We will repair, replace or refund the purchase and installation price of the defective portion of our product that blisters, checks, crazes, flakes, peels or weathers unevenly due to a defect in our manufacturing process. Our obligations under this warranty will in no event exceed the purchase price of the originally installed Products found to be warrantable and the cost of the labor involved in the original installation of such defective Products. Any additional costs and expenses beyond these amounts are your responsibility. Norandex™ will not pay or be responsible for any costs associated with or related to anything else affixed to the material or building's roof, including but not limited to solar panels, or television antennas, moisture sensors, etc.

In the event of repair, replacement or refinishing under this Warranty, the Warranty applicable to the replacement material or to the repaired or refinished Products will extend only for the time remaining under the original Warranty.

If we elect to repair or replace Product under this warranty, we will also cover the reasonable labor costs for the applicable area, as determined by us.

WHAT DOESN'T THIS WARRANTY COVER?

This Warranty does not cover damage of any kind resulting from:

- Product that is stored in situations where standing water is covering the surface for prolonged period of time;
- Faulty or improper installation, including "oil canning" waving, buckling, or other distortions;
- Installation of our Product in direct contact with dissimilar materials as discussed in the final section of this warranty;
- Cracking or crazing of the Product's paint surface due to field forming of Products in cold temperatures; or material that has bends less than 2T for a sheet thickness of 0.0299" and thinner and bends less then 4T for a sheet thickness of 0.0300" and thicker.
- Changes in surface color resulting from chalking, fading, soiling or staining. Exposure to the elements may cause these changes over time;

the degree to which weathering occurs will vary depending on air quality, the building's location and other local conditions over which we have no control;

- accidental damage;
- settlement;
- structural shrinkage or distortion of the property structure;
- firo
- lightning, hurricane, tornado, windstorm, earthquake, hail, or other acts of God:
- harmful chemicals (including harmful cleaning compounds and pesticides);
- fumes, volcanic smog, or vapors; Warranty for material is not given within 30 miles of volcano.
- surface deterioration due to air pollution or seacoast environment; (no Warranty if installed product is within 1 mile of seacoast.)
- misusé or abuse;
- vandalism:
- airborne stains, mold and mildew accumulation;
- Tiger striping or atmospheric dirt accumulation is a naturally occurring phenomenon that is not covered under the finish warranty;
- your failure (or the failure of subsequent Property owners) to provide reasonable and necessary maintenance of the Products (see "Care and Maintenance Instructions");
- impact of foreign objects;
- warping or distortion due to exposure to excessive heat sources (e.g., barbecue grills) or exposure to unusual or excessive reflective heat sources (e.g., window reflection);
- Products that have been painted or whose surface has been altered in any way will void the paint finish warranty;
- any other causes beyond our reasonable control; or
- Corrosion caused by contact with dissimilar materials, treated lumber, or direct salt spray.

OTHER LIMITATIONS

- 1. This Warranty covers only genuine Norandex™ Steel Rainware and Accessories, including Gutter Coil. It is your responsibility to verify that the rainware and accessories installed are our Products. Our products are warranted in the continental United States, Hawaii, and Alaska.
- 2. Products that are designed and intended for rainware and trim applications should not be used as roofing material or metal dome gutter protection.
- 3. Due to normal weathering, replacement Products may differ in gloss and color from Products originally installed on the Property.
- 4. We reserve the right to discontinue or change any design or color of any of our products at any time and without notice or liability. If, for any reason, Products of the type originally installed are no longer available from us at the time you make a warranty claim, we may substitute another product determined by us to be of comparable quality and price.
- 5. There are no warranties on these Products other than as set forth in this Warranty. We are not liable to you for a breach of any other written or oral express warranties, such as those, if any, given to you by dealers, contractors, applicators, or distributors of the Products.
- 6. WE EXCLUDE AND ARE NOT RESPONSIBLE FOR ANY CONSEQUENTIAL OR INCIDENTAL DAMAGES ARISING OUT OF ANY BREACH OF THIS EXPRESSED WARRANTY, OR ANY OTHER ORAL, WRITTEN OR IMPLIED WARRANTY THAT MAY APPLY TO YOUR PURCHASE, AS IT RELATES TO OUR PRODUCTS.

THIS IS YOUR EXCLUSIVE WARRANTY AND IS IN LIEU OF ALL OTHER WARRANTIES, EXPRESSED OR IMPLIED, INCLUDING BUT NOT LIMITED TO IMPLIED WARRANTIES OF MERCHANTABILITY AND FITNESS FOR A PARTICULAR PURPOSE.

7. This Warranty gives you specific legal rights. You may also have other rights which vary from state to state. SOME STATES DO NOT ALLOW THE EXCLUSION OR LIMITATION OF INCIDENTAL OR CONSEQUENTIAL DAMAGES, SO THE ABOVE LIMITATION OR EXCLUSION MAY NOT APPLY TO YOU.

3	
---	--

NORANDEX [®]
NOTES:

LODI	PL	AN	Τ

NOTES:			

NORANDEX NOTES:

LODI PLANT

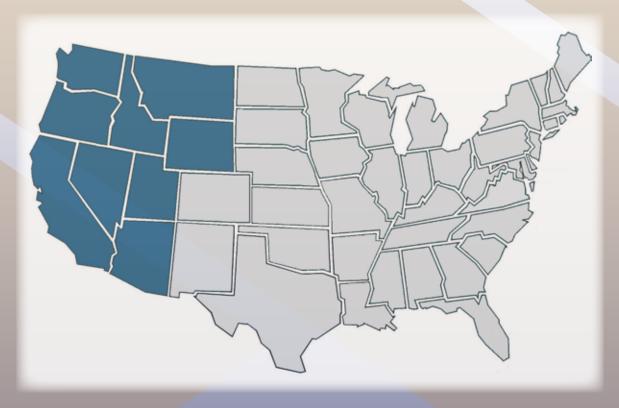
NOTES:		



West Coast Rainware Colors







Lodi Plant Serves West Coast Regions